



ELECTRIC. POWERED BY LEXUS.

Experience the inspired side of electric with the Lexus RZ line. Every facet of the drivefrom the effortless luxury of the RZ 300e to the powerful thrill of the RZ 450e-was created to put you in charge.



JUMP TO:

**STYLES** 

DESIGN

### PERFORMANCE

TECHNOLOGY

### SAFETY

### **OWNERSHIP**

### SPECS

BUILD YOUR RZ FIND A DEALER VIEW LEXUS OFFERS



### RZ 300e

- 201 total system horsepower
- Manufacturer-estimated 266-mile driving range<sup>1</sup> rating (with 18-inch wheels)

# RZ450e AWD

- 308 total system horsepower
- Manufacturer-estimated 220-mile driving range<sup>2</sup> rating (with 18-inch wheels)

## RZ300e PREMIUM / **RZ450e PREMIUM AWD**

- Panorama glass roof
- Panoramic View Monitor<sup>3</sup>

## RZ 300e LUXURY / **RZ450e LUXURY AWD**

- Mark Levinson<sup>®4</sup> 13-speaker, 12-channel, 1,800-watt Premium Surround Sound
- Available 20-inch 10-spoke alloy wheels with Gray Metallic finish

STYLES



LOOKS LIKE THE FUTURE. FEELS LIKE A LEXUS.

Stunning inside and out, the all-electric RZ features an aerodynamic body, a driver-focused interior and unparalleled refinement.

DESIGN



- LED Blade Taillamp
- Available heated and ventilated front seats
- Available Ultrasuede<sup>®</sup>-trimmed seats
- Available Dynamic Sky<sup>™</sup> panorama glass roof
- Available front radiant heater
- Available illuminated front badge

Learn more at lexus.com/RZDesign DESIGN



ELECTRIFY YOUR DRIVE

With a manufacturer-estimated driving range<sup>1</sup> of up to 266 miles, the Lexus RZ 300e can take you well beyond the ordinary. And the RZ 450e features the advanced DIRECT4 all-wheel drive system for instant power and endless exhilaration. PERFORMANCE



- Dedicated EV platform
- Available 20-inch alloy wheels with Black and machined finish
- 0-60 mph in 5.0 seconds<sup>7</sup> (RZ 450e)
- Intuitive cockpit design with dial-type shift knob

- DIRECT4 all-wheel drive seamlessly shifts power between wheels as needed (RZ 450e)
- Learn more at

lexus.com/RZPerformance

PERFORMANCE

# Level1 **ANY OUTLET**

You can plug your RZ in to any standard 120V outlet<sup>8</sup> using the included dual-voltage charging cable?

# Level 2 HOME + PUBLIC

These faster 240V outlets<sup>10</sup> can be professionally installed at your home or found in most public charging stations.

Level 3 PUBLIC

You can charge even faster using these DC fast chargers." Available in select public charging stations only.

# CHARGE AT **YOUR SPEED**

When it comes to charging, you've got options. In addition to its ability to plug in to any household outlet," the RZ can be charged at one of over 61,000 Level 2<sup>10</sup> or DC fast charging<sup>11</sup> public stations.<sup>12</sup> And with Clean Assist,<sup>13\*</sup> you can automatically offset your vehicle's charging with 100% renewable energy.



### Learn more at lexus.com/electrified

\*Requires an active trial or subscription to Remote Connect.<sup>14</sup> 4G network dependent PERFORMANCE



# YOUR WORLD AT YOUR COMMAND

Discover the difference of Lexus Interface<sup>15\*</sup> with a 14-inch touchscreen display. In a space that offers the ability to charge and connect your devices wirelessly.<sup>16</sup> This is design that puts you first-and everything else right where you'd expect.

RZ 450e Premium AWD shown with Thunderstorm and Macadamia NuLuxe® interior trim. Lexus Interface displa may not reflect most recent over-the-air enhancements.

\*4G network dependent

**TECHNOLOGY** 



- Available Advanced Park with Remote Park<sup>17</sup>
- Available Digital Key<sup>14</sup> via active Remote Connect<sup>14\*</sup> trial or subscription
- Available Head-Up Display
- Available Panoramic
   View Monitor<sup>3</sup>
- Wireless Apple CarPlay<sup>®18</sup> integration

Learn more at lexus.com/RZTechnology

— Wireless Android Auto<sup>™19</sup> compatibility

TECHNOLOGY

\*4G network dependent



# DON'T JUST LISTEN. FEEL.

Unlock a deeper appreciation of sound-and experience music in its highest fidelity while being enveloped in a three-dimensional soundscape.

- 13 speakers
- 1,800 watts of amplified power



# - Clari-Fi<sup>®4</sup> processing

 12-channel digital signal processing amplifier TECHNOLOGY

- Pre-Collision System with
   Pedestrian Detection<sup>20</sup>
- Full-Speed Range Dynamic Radar Cruise Control<sup>21</sup>

- Lane Departure Alert with Steering Assist<sup>22</sup>
- Lane Tracing Assist<sup>23</sup>

- Road Sign Assist<sup>24</sup>

LEXUS

LXB 485

- Automatic High Beams<sup>25</sup>
- Proactive Driving Assist<sup>26</sup>

# PEACE OF MIND, STANDARD.

Lexus Safety System+ 3.0<sup>27</sup> is an integrated suite of advanced safety equipment and convenience features.



RZ 450e Luxury AWD shown in Iridiu

Learn more at lexus.com/RZSafety SAFETY



- Digital Latch with Safe Exit Assist.<sup>28</sup> Warns of motorists and cyclists approaching from the rear to help you exit the RZ safely.
- Available Front Cross-Traffic Alert.<sup>29</sup> Warns of approaching cross traffic at intersections.

- Available Digital Rearview Mirror. Designed to provide an unobstructed view of the road behind.
- Available Lane Change Assist.<sup>30</sup> Helps automatically change lanes when the system detects the lane is clear.

CONVENIENCE





# A COMPLETE SUITE OF STANDARD SERVICES AND BENEFITS

When you buy a Lexus, you're getting more than an exceptionally crafted vehicle-you're stepping into a world-class luxury experience like no other. Every new Lexus RZ includes LexusCare, a suite of standard services and benefits that goes beyond your Lexus dealership to include exclusive event access, comprehensive Roadside Assistance<sup>31</sup> and more.




## **OWNERSHIP SERVICES**

- Two complimentary maintenance services<sup>32</sup>
- 4-year/50,000-mile Basic Warranty<sup>33</sup>
- 8-year/100,000-mile EV Drive Components Warranty<sup>34</sup>

- Up to 10-year trial of Service Connect<sup>35\*</sup>

- Complimentary loaner vehicles<sup>36</sup> - Complimentary vehicle wash

\*4G network dependent



## SAFETY

- In addition to standard Lexus Safety System+ 3.0<sup>27</sup>, every new RZ includes up to a 10-year trial of Safety Connect.<sup>37\*</sup>

# CONNECTIVITY

- With LexusCare, every new RZ comes standard with connectivity services, including a 3-year trial of Remote Connect<sup>14\*</sup> and a SiriusXM<sup>®38</sup> 3-month trial subscription.

\*4G network dependent



# **EXCLUSIVE EXPERIENCES**

- Entertainment exclusives
- Elite culinary experiences
- Exclusive retailer offers
- VIP sporting event access
- DESTINATIONS by Lexus resort credits and more

Learn more at lexus.com/LexusCare



RZ 300e / RZ300e PREMIUM / **RZ300e LUXURY** 

TOTAL SYSTEM HORSEPOWER

728 BATTERY (kWh) RZ450e AWD / RZ450e PREMIUM AWD / RZ450e LUXURY AWD

TOTAL SYSTEM HORSEPOWER

71.4 BATTERY (kWh)

FRONT-WHEEL DRIVE

DIRECT4 ALL-WHEEL DRIVE

7.8 ESTIMATED 0-60 MPH (SEC)7

MANUFACTURER-ESTIMATED DRIVING RANGES:

266 MILES WITH 18-IN WHEELS<sup>1</sup>

224 MILES WITH 20-IN WHEELS<sup>1</sup>

ESTIMATED 0-60 MPH (SEC)7

MANUFACTURER-ESTIMATED DRIVING RANGES:

WITH 18-IN WHEELS<sup>2</sup>

WITH 20-IN WHEELS<sup>2</sup>







96 MILES

Learn more at lexus.com/RZSpecs

# FEATURES



### RΖ

Standard features include:

- SmartAccess card key<sup>39</sup>
- Heated steering wheel; heated NuLuxe®-trimmed front seats
- Lexus Interface<sup>15</sup> with 14-in touchscreen display
- Safety Connect<sup>15</sup> with up to 10-year trial\*
- Service Connect^{15} with up to 10-year trial  $^{\star}$
- Remote Connect<sup>15</sup> 3-year trial\*
- Wi-Fi Connect  $^{15}$  (AT&T hotspot) with up to 30-day/3GB trial  $^{\star}$
- Drive Connect<sup>15</sup> with Cloud Navigation, Intelligent Assistant and Destination Assist 3-year trial\*
- Lexus app (Remote Connect<sup>15</sup> vehicle start, service scheduling, Vehicle Health Reports/Alerts<sup>15</sup> and more)\*
- Wireless Apple CarPlay<sup>®18</sup> integration
- Wireless Android Auto<sup>TM19</sup> compatibility
- Wireless phone charger<sup>16</sup> and five USB-C charging ports<sup>40</sup>
- Dual-voltage vehicle-charging cable  $^9$  for 120V (Level 1)  $^8$  or 240V (Level 2)  $^{10}$  outlets
- Lexus Safety System+ 3.0<sup>27</sup>
- Blind Spot Monitor<sup>41</sup> with Rear Cross-Traffic Alert<sup>42</sup> and Digital Latch with Safe Exit Assist<sup>28</sup>
- Complimentary scheduled maintenance services.<sup>32</sup> (Please refer to the *Warranty and Services Guide* for details.)



## PREMIUM

Includes RZ features, and adds or replaces:

- Panorama glass roof
- Panoramic View Monitor  $^{\rm 3}$
- Intuitive Parking Assist with Auto Braking<sup>43</sup>
- Power Rear Door with Kick Sensor<sup>44</sup>
- Front-door courtesy lights
- Ventilated front seats
- Lexus Memory System for driver's seat, steering wheel and auto-dimming outside mirrors with auto tilt-down in reverse
- Ambient illumination with door trim Shadow Illumination
- Backup camera<sup>45</sup> washer



# LUXURY

Includes Premium features, and adds or replaces:

- Lane Change Assist<sup>30</sup> Front Cross-Traffic Alert<sup>29</sup> Traffic Jam Assist<sup>46</sup> (requires Drive Connect<sup>15</sup> subscription, 3-year trial included\*)
- Advanced Park with Remote Park<sup>17</sup>
- 10-in Head-Up Display
- Mark Levinson<sup>®4</sup> 13-speaker, 12-channel, 1,800-watt Premium Surround Sound
- Digital Key<sup>14</sup> (requires Remote Connect<sup>14</sup> subscription, 3-year trial included\*)
- Acoustic front and rear side glass
- Thematic Ambient Illumination with door trim Shadow Illumination
- Front radiant heater and heated rear outboard seats
- Ultrasuede<sup>®6</sup>-trimmed seats

View all standard features and configure your RZ at lexus.com/build/RZ. Availability is limited. See your Lexus dealer for details.





# PACKAGES

# **TECHNOLOGY PACKAGE (PREMIUM)**

- Advanced Park with Remote Park<sup>17</sup>
- 10-in Head-Up Display
- Digital Key<sup>14</sup> (requires Remote Connect<sup>14</sup> subscription, 3-year trial included). 4G network dependent.

# **COLD AREA PACKAGE**

- Headlamp washers
- Windshield wiper de-icer

# **OPTIONS**

- Digital Rearview Mirror (Premium, Luxury)
- Illuminated front badge
- Front radiant heater (Premium)
- Dynamic Sky<sup>™</sup> panorama glass roof (Luxury)
- 20-in 10-spoke alloy wheels with Black and machined finish (Premium)
- 20-in 10-spoke alloy wheels with Gray Metallic finish (Luxury)

# WHEELS



# 18-in

Five-spoke alloy wheels with Dark Gray Metallic and machined finish STANDARD RZ, RZ Premium



# 20-in

10-spoke alloy wheels with Black and machined finish

STANDARD RZ Luxury AVAILABLE RZ Premium



# 20-in

10-spoke alloy wheels with Gray Metallic finish AVAILABLE RZ Luxury



COPPER CREST\* EXTERIOR

| DAPPLE GRAY<br>INTERIOR | PALOMINO INTERIOR | THUNDERSTORM A<br>INTERIOR |
|-------------------------|-------------------|----------------------------|
|                         |                   |                            |
| RZ / RZ PREMIUM         | RZ / RZ PREMIUM   | RZ / RZ PREMIUM            |
| RZ LUXURY               | RZ LUXURY         | RZ LUXURY                  |
|                         |                   |                            |
|                         |                   |                            |

This page is meant to represent color combinations for exterior, interior seat surfaces and trims available on the RZ line. For specific combination details, which can vary by style, visit lexus.com/build/RZ.






IRIDIUM\* EXTERIOR

| DAPPLE GRAY<br>INTERIOR      | PALOMINO<br>INTERIOR         | THUNDERSTORM AN              |
|------------------------------|------------------------------|------------------------------|
| RZ / RZ PREMIUM<br>RZ LUXURY | RZ / RZ PREMIUM<br>RZ LUXURY | RZ / RZ PREMIUM<br>RZ LUXURY |


This page is meant to represent color combinations for exterior, interior seat surfaces and trims available on the RZ line. For specific combination details, which can vary by style, visit lexus.com/build/RZ.



ETHER\* EXTERIOR

| DAPPLE GRAY     | PALOMINO        | THUNDERSTORM A  |
|-----------------|-----------------|-----------------|
| INTERIOR        | INTERIOR        | INTERIOR        |
| RZ / RZ PREMIUM | RZ / RZ PREMIUM | RZ / RZ PREMIUM |
| RZ LUXURY       | RZ LUXURY       | RZ LUXURY       |

This page is meant to represent color combinations for exterior, interior seat surfaces and trims available on the RZ line. For specific combination details, which can vary by style, visit lexus.com/build/RZ.



CLOUDBURST GRAY\* EXTERIOR

| DAPPLE GRAY     | PALOMINO        | THUNDERSTORM A  |
|-----------------|-----------------|-----------------|
| INTERIOR        | INTERIOR        | INTERIOR        |
| RZ / RZ PREMIUM | RZ / RZ PREMIUM | RZ / RZ PREMIUM |
| RZ LUXURY       | RZ LUXURY       | RZ LUXURY       |

This page is meant to represent color combinations for exterior, interior seat surfaces and trims available on the RZ line. For specific combination details, which can vary by style, visit lexus.com/build/RZ.



EMINENT WHITE PEARL\* EXTERIOR

| DAPPLE GRAY     | PALOMINO        | THUNDERSTORM A  |
|-----------------|-----------------|-----------------|
| INTERIOR        | INTERIOR        | INTERIOR        |
| RZ / RZ PREMIUM | RZ / RZ PREMIUM | RZ / RZ PREMIUM |
| RZ LUXURY       | RZ LUXURY       | RZ LUXURY       |

This page is meant to represent color combinations for exterior, interior seat surfaces and trims available on the RZ line. For specific combination details, which can vary by style, visit lexus.com/build/RZ.



CAVIAR EXTERIOR

| DAPPLE GRAY     | PALOMINO        | THUNDERSTORM A  |
|-----------------|-----------------|-----------------|
| INTERIOR        | INTERIOR        | INTERIOR        |
| RZ / RZ PREMIUM | RZ / RZ PREMIUM | RZ / RZ PREMIUM |
| RZ LUXURY       | RZ LUXURY       | RZ LUXURY       |

This page is meant to represent color combinations for exterior, interior seat surfaces and trims available on the RZ line. For specific combination details, which can vary by style, visit lexus.com/build/RZ.



| BLACK | ΟΝΥΧ* |
|-------|-------|
| ROOF  |       |

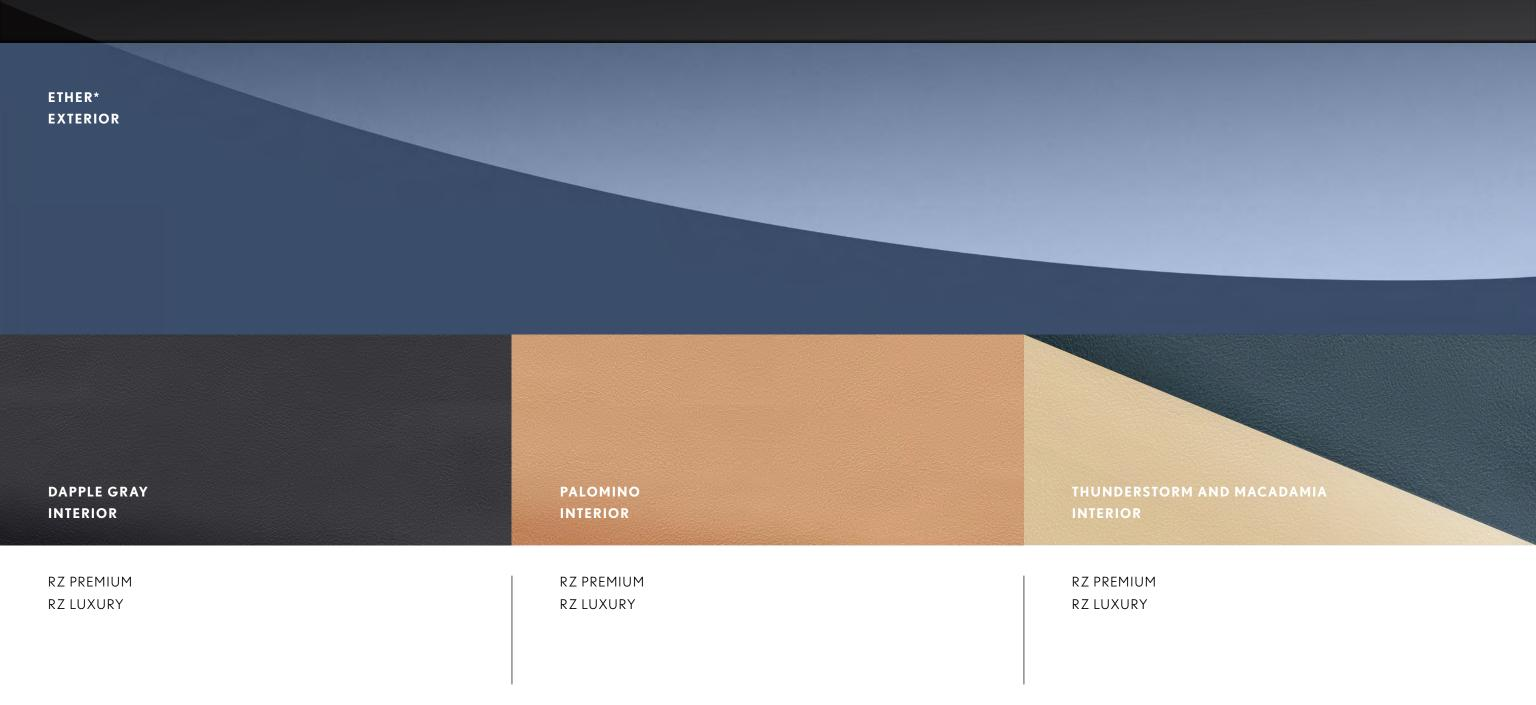
COPPER CREST\* EXTERIOR

| DAPPLE GRAY | PALOMINO   | THUNDERSTORM A |
|-------------|------------|----------------|
| INTERIOR    | INTERIOR   | INTERIOR       |
| RZ PREMIUM  | RZ PREMIUM | RZ PREMIUM     |
| RZ LUXURY   | RZ LUXURY  | RZ LUXURY      |

This page is meant to represent color combinations for exterior, interior seat surfaces and trims available on the RZ line. For specific combination details, which can vary by style, visit lexus.com/build/RZ.







This page is meant to represent color combinations for exterior, interior seat surfaces and trims available on the RZ line. For specific combination details, which can vary by style, visit lexus.com/build/RZ.



BLACK ONYX\* ROOF

CLOUDBURST GRAY\* EXTERIOR

| DAPPLE GRAY | PALOMINO   | THUNDERSTORM AI |
|-------------|------------|-----------------|
| INTERIOR    | INTERIOR   | INTERIOR        |
| RZ PREMIUM  | RZ PREMIUM | RZ PREMIUM      |
| RZ LUXURY   | RZ LUXURY  | RZ LUXURY       |

This page is meant to represent color combinations for exterior, interior seat surfaces and trims available on the RZ line. For specific combination details, which can vary by style, visit lexus.com/build/RZ.





# ACCESSORIES

- Activity mount<sup>47</sup>
- All-weather cargo mat<sup>48</sup>
- All-weather floor liners<sup>49</sup>
- Body side moldings
- Cargo net<sup>48</sup>
- Dashcam<sup>50</sup>
- Door edge film

- Door edge guards by  $3M^{\mbox{\tiny TM}}$
- Illuminated cargo sills
- Illuminated door sills
- Mudguards
- Paint protection film by  $3M^{{\rm \tiny IM51}}$
- Puddle lamps
- Rear bumper appliqué



Learn more<sup>52</sup> at lexus.com/accessories







## **BUILD YOUR RZ**

### FIND A DEALER

## **VIEW LEXUS OFFERS**

WARRANTY Four-year/50,000-mile Lexus Limited Warranty. Six-year/unlimited-mileage Corrosion Perforation Warranty. Eight-year/100,000-mile Electric Vehicle Drive Components Warranty. All warranties with zero deductible. See the RZ Warranty and Services Guide at your Lexus dealer for details.

1. Manufacturer's estimated 266-mile total driving range for 2025 Lexus RZ 300e (18-inch wheels) using EPA's preliminary testing procedure standards for fully charged vehicle operated under ideal driving conditions (manufacturer-estimated 224-mile range for RZ 300e with 20-inch wheels). Use for comparison purposes only. Actual range will vary and may decrease significantly depending on speed, outside temperature, accessory use, how/where you drive, charging for category as a downer's danual for details. 2. Manufacturer's estimated 220-mile total driving range for 2025 Lexus RZ 450e Premium (18-inch wheels). Use for comparison purposes only. Actual range vehicle operated under ideal driving conditions (manufacturer's estimated 196-mile range for 2025 Lexus RZ 450e Premium (18-inch wheels). Use for comparison purposes only. Actual range will vary and may decreases with time and use which will reduce range. See www.fueleconomy.gov and Owner's Manual for details. 2. Manufacturer's estimated 20-mile total driving range for 2025 Lexus RZ 450e Premium with 20-inch wheels). Use for comparison purposes only. Actual range will vary and may decreases with time and use which will reduce range. See www.fueleconomy.gov and Owner's Manual for details. 2. Manufacturer's estimated 20-mile total driving range for 2025 Lexus RZ 450e Premium with 20-inch wheels). Use for comparison purposes only. Actual range will vary and may decreases with time and use which will reduce range. See www.fueleconomy.gov and Owner's Manual for details. 2. Manufacturer's estimated 20-mile total driving range for 2025 Lexus RZ 450e Premium with 20-inch wheels). Use for comparison purposes only. Actual range will vary and may decreases with time and use which will reduce range for 2025 Lexus RZ 450e Premium with 20-inch wheels). Use for comparison purposes only. Actual range for 2025 Lexus RZ 450e Premium with 20-inch wheels). Use for comparison purposes on the comparison purposes on the comparison purposes on the comparison purposes on the comparison solution y capacity and the set of the set o 1/2/1/24. See https://www.pewresearch.org/data-labs/2024/05/23/electric-wehicle-charging-infrastructure-in-the-u-s/. 13. Currently availability and other factors outside Lexus PEV models in California. Requires an active subscription to Remote Connect which depends on 4G network availability and other factors outside Lexus PEV models in California. Requires an active subscription to Remote Connect which depends on 4G network availability and other factors outside Lexus PEV models in California. Requires an active subscription to Remote Connect which depends on 4G network availability and other factors outside Lexus PEV models in California. Requires an active subscription to Remote Connect which depends on 4G network availability and other factors outside Lexus PEV models in California. Requires an active subscription to Remote Connect which depends on 4G network availability and other factors outside Lexus PEV models in California. Requires an active subscription to Remote Connect which depends on 4G network availability and other factors outside Lexus PEV models in California. Requires an active subscription to Remote Connect which depends on 4G network availability and other factors outside Lexus PEV models in California. Requires an active subscription to Remote Connect which depends on 4G network availability and other factors outside Lexus PEV models in California. Requires an active subscription to Remote Connect which depends on 4G network availability and other factors outside Lexus PEV models in California. Connected Services Terms of Use and Master Data Consent. For vehicle eligibility, visit https://drivers.lexus.com/lexusdrivers/technology/lexusapp or see your Lexus dealer. 14. Digital Key requires active Remote Subscription. Remote start/stop and/or lock/unlock and other features of Remote Connect are only available on select models. Use only if aware of circumstances surrounding vehicle and it is legal and safe to do so (e.g., do not rer used space or if vehicle is occupied by a child). Remote Connect depends on certain factors outside of Lexus' control in order to operate, including 4G network availability, a cellular connection and GPS signal. Without any one or more of these things, operability may be limited or precluded. Digital Key also requires Bluetooth connective spackages. See your Lexus dealer for details. rout notice. Services require account registration through the Lexus app and acceptance of the Connected Services Terms of Use at Lexus - <u>Connected Services Terms of Use</u> and Master Data Consent. Data charges may apply, For Lexus Interface Services vehicle-generated data collection, use, sharing and retention practices and agreements, see https://www.lexus.cor trial (if applicable). Terms of Use apply, 15. Lexus Interface Services depend on certain factors outside of Lexus' control in order to operate, including 4G network availability, a cellular connection and GPS signal. Without any one or more of these things, operability may be limited or precluded, including access to response center and emergency support. Services vary by vehicle and are subject to and acceptance of the Connected Services Terms of Use at Lexus - <u>Connected Services Terms of Use</u> and Master Data Consent. Data charges may apply. For Lexus Interface Services' vehicle-generated data collection, use, sharing and retention practices and agreements, see https://www.lexus.com/privacyvts. All trials begin on original purchase or lease date of new vehicle, with the exception of Wi-Fi For Safety Connect, stolen vehicle police report required to use Stolen Vehicle Locator. Automatic Collision Notification activates only in limited circumstances. Remote start/stop and/or lock/unlock and other features of Remote renort are only available on select models. Use only if aware of circumstances surrounding vehicle Locator. Automatic Collision Notification activates only in limited circumstances of Remote start/stop and/or lock/unlock and other features of Remote start/stop and/or lock/unlock and other features of Remote Start a gas-engine vehicle Locator. available in every city or roadway. For Service Connect, information provided is based on the last time data was collected from vehicle and is not real-time data. Wi-Fi Connect service not available every where or in every vehicle. Valid in contiguous U.S. and Alaska. Up to 5 devices supported. Integrated Streaming requires subscription for third-party provider services. Wi-Fi Connect trial (if app nrollment. 16. Wireless charging may not be compatible with all mobile phones, smart devices, tablets, e-readers, MP3/WMA players and like products. 17. Do not overly rely on Advanced Park and use only in accordance with applicable laws. Remain attentive to surroundings during use. When using Remote Park, operator must have their key fob, continuously interact w/ smartphone w/ Bluetooth Manual for instructions and limitations, 18. Apple CarPlay requires a compatible iPhone with an active data plan. Check compatibliity at https://www.apple.com/ios/carplay/. Operability depends on network availability, a cellular connection and GPS signal. Services vary by vehicle and are subject to change at any time without notice. Data charges may apply. To learn more, go to https://lexusco contract of the state of the st designed to read visible lane markers under certain conditions. It provides a visual/audible alert and slight steering force when lane departure is detected. It is not a collision-avoidance system or substitute for safe and attentive driving. Effectiveness depends on many factors including road, weather and vehicle conditions. See Owner's Manual for limitations. See Owner's Manual for limitations. 23. The Lane Tracing Assist (LTA) lane centering function is designed to read visible lanemarkers and detect other vehicles under certain conditions. It is only operational when DRCC is engaged. See Owner's Manual for limitations. **24**. Road Sign Assist (PDA) is designed to detect certain objects or curves in the road and provident for paying attention. **25**. Automatic High Beams operate at speeds above approximately 21 mph. Minimum speeds may vary by model. See Owner's Manual for limitations. **26**. Proactive Driving Assist (PDA) is designed to detect certain objects or curves in the road and provident for support. PDA is not a substitute for safe and attentive driving. System effectiveness depends on many factors, such as speed, size and position of detected objects and weather, light, and road conditions. See Owner's Manual for limitations. **27**. Lexus Safety System effectiveness depends on many factors including road, weather and vehicle conditions. Drivers are responsible for paying attention to their surroundings and driving safely. **28**. Do not very vely on Safe Exit Assist. Always look for approaching traffic before exiting the vehicle. See Owner's Manual for limitations. **30**. Lane Change Assist operates only when Dynamic Radar Cruise Control (DRCC) and Lane Fracing Assist (LTA) are activated. Droot overly rely on this system. Always round for limitations. **30**. Lane Change Assist operates only when Dynamic Radar Cruise Control (DRCC) and Lane Fracing Assist (LTA) are activated. Droot overly rely on this system. Owner's Manual for limitations. 31. 24/7 Roadside Assistance up to 25 miles. Restrictions apply. Available in the continental U.S. and Canada. See Lexus dealer for details and exclusions. 32. Lexus provides complimentary maintenance for your first two scheduled visits at the earlier of 6 months/5,000 miles and 12 mor de for details. For Lexus vehicles registered and normally operated in the continental United States, U.S. territories and Canada. 33. See Lexus dealer for details. 34. Electric vehicle drive components (transaxle, traction battery, inverter with converter) covered for 8 years or 100,000 miles, whichever comes first, from the new vehicle purchase/lease date. Coverage subject to the terms and conditions of New Vehicle Limited Warranty. See Warranty and Services C 35. Service Connect depends on operative telematics device, 4G network availability, and other factors beyond Lexus' control in order to operate, including 4G cellular connection and GPS signal. Without any one or more of these things, operability may be limited or precluded. Information provided is based on the last time data was collected from vehicle and is not real-time data. Services may vary and are subject to change without r rrough the Lexus app and acceptance of the Connected Services Terms of Use at Lexus - Connected Services Terms of Use and Master Data Consent. Data charges may apply. For Lexus Interface Services and agreements, see https://www.lexus.com/privacyvts. The Service Connect trial is included for up to 10 years. 4G network dependent. 36. Subject to loaner vehicle-availability. See your Lexus dependent. The Service Services and agreements, see https://www.lexus.com/privacyvts. The Service Services and agreements, see https://www.lexus.com/privacyvts. The Service Services and agreements, see https://www.lexus.com/privacyvts. The Service Services and agreements and agreements and agreements and set of the Service Services and agreements and set of the Service Service Services and agreements and set of the Service Ser ety Connect depends on certain factors outside of Lexus' control in order to operate, including 4G cellular network availability, a cellular connection and GPS signal. Without any one or more of these things, operability may be limited or precluded, including access to response center and emergency support. Stolen vehicle police report required to use Stolen Vehicle Locator. Automatic ( Collision Notification activates only in limited circumstances. Se change without notice. Services require account registration through the Lexus app and acceptance of the Connected Services Terms of Use at Lexus - Connected Services vehicle-generated data collection, use, sharing, and retention practices and agreements, see https://www.lexus.com/privacyvts. A Safety Connect trial is included for up to 10 years on select w packages. See your Lexus dealer for details. 4G network dependent. 38. Service will automatically stop at the end of your trial subscription period unless you decide to continue service. Trial is non-transferable. If you do not wish to enjoy your trial, you can cancel by calling the number below. All Sirius XM after the trial period. Service will automatically stop at the end of your trial, you can cancel by calling the number below. All Sirius XM after the trial period. Service will automatically stop at the end of your trial, you can cancel by calling the number below. All Sirius XM after the trial period. terms and how to cancel which includes online methods or calling 1-866-635-2349. Some services and leatures are subject to device capabilities and location availability. Satellite service not available in AK & HI. Content varies by Sirius XM and related logos are trademarks of Sirius XM Radio Inc. and its respective subsidiaries. **39**. The engine immobilizer is a state-of-the-art anti-theft syste terms radiated winci in a discussion of the state transponder chip is a discussion of the transponder chip is a discussion of 44. Water, weather, dirt, and other conditions may cause the hands-free power liftgate sensor to not operate properly. See Owner's Manual for limitations. 45. The backup camera does not provide a comprehensive view. Always look over shoulder and use outside mirrors. See Owner's Manual for limitations. 46. Traffic Jam Assist is not an automated driving system, requires driver supervision at all times, and is designed to function on controll ed access freeways at speeds of 25 mph or less. Use this system in accordance with applicable laws. Requires an active subscription to Drive Connect, which depends on 4G network availability and other factors outside Lexus' - Connected Services Terms of Use at Lexus - Connected Services Terms of Use at Lexus / Connected Services Terms of Use at Lexus - Connected Services Terms of Use at a Cargo and load capacity limited by weight and other factors outside Lexus - Connected Services Terms of Use at Lexu interference with pedial operation, each liner or mat must be secured with its fasteners. Do not install a floor liner or mat. **50**. Dashcam may not record under certain conditions. Use in accordance with applicable laws. See dashcam Owner's Manual for details, **51**. Genuine Lexus Paint Protection Film by 311<sup>110</sup> is designed for specific sections of the vehicle most prone to chipping which may vary depending on vehicle model. Select applications may require an additional charge. Lexus Genuine Accessory Warranty only applies when installation is performed by a trained Lexus-approved installer. See Lexus dealer for details. 52. Accessories may vary by model year, not be available in all regions of the country, or require a special order. Please see your dealer for availability.

Lexus strives to build vehicles to match customer interest, and thus they typically are built with oppular options and option packages. Not all options/packages are available separately, and some may not reflect main reast, and thus they typically are built with oppular options and option packages. Not all options/packages are available separately and some may not be available in your weith different options, contact your packages. Not all options/packages are available separately, and some may not be available in your area. If you would prefer a vehicle without any or with different options, contact your packages. Act and packages area available separately and some may not be available in your area. If you would prefer a vehicle without any or with different options, contact your packages. Not all options/packages area available separately, and some may not be available at time of publishing, are subject to change without notice, and are for mast necent tower. Avehicles show may be protostypes, shown using size at effects and/or shown with aptions. Actual models may vary. Color and trim are based upon intrast, east they are being viewed (e.g., computer, mobilishing, are subject to change view) and rate for mast in which they are being viewed (e.g., computer, mobile device, or print). See your Lexus dealer or call 800-874.7050. Diearn more about your finas, solut your packages area valiable at time of publishing, area subject to change view area. If you would prefer a vehicle without any ary to based on multiple factors, including and the formatin which they are being viewed (e.g., computer, mobile device, or print). See your Lexus dealer or call 800-874.7050. Diearn more about your finas, and otion responsibly. For more information, and trime area beout your fackages area vehicle without any area estabeles and otion area and and the responsibly. For more information, and they are being viewed (e.g., computer, mobile advice) and area of the source and advice responsibly. For more information, and they are being

### P5-8097v1 (4/25) ©2025 Lexus, a Division of Toyota Motor Sales, U.S.A., Inc.