



To craft the most amazing machines, you don't start with machines at all.
You start with people.

The 2025 Lexus RX







RX 350

Built for those who refuse to settle, the 2025 RX offers a daring take on modern luxury with its captivating design, turbocharged powertrain and robust suite of premium technologies. Thoughtful cabin appointments and the powerful Lexus Interface¹ system help you forge a deeper connection with every drive. And standard Lexus Safety System+ 3.0^2 helps provide additional peace of mind.

RX F SPORT MODELS

Experience the more daring side of the RX. The new RX F SPORT Design features distinct performance-inspired exterior styling, while the RX F SPORT Handling adds driver-inspired interior upgrades and an Adaptive Variable Suspension. And our boldest expression of the RX, the RX F SPORT Performance, ups the adrenaline with an electrified powertrain rated at an impressive 366 net combined horsepower³ and 406 lb-ft of torque.

RX 350h AWD

With dynamic all-wheel drive capability, the RX Hybrid pairs a potent, naturally aspirated 2.5-liter four-cylinder engine with powerful electric motors for an impressive 246 net combined horsepower.³ And with an EPA-estimated 36-MPG combined,⁴ this hybrid SUV offers the efficiency to help you get more from every journey.

RX 450h+ LUXURY AWD


Born of innovation, the RX 450h+ Luxury AWD is a plug-in hybrid engineered to give drivers the best of all worlds. When fully charged, this refined SUV has an EPA-estimated all-electric driving range of 37 miles. And when the open road beckons, the RX 450h+ can seamlessly operate as a powerful and efficient gas/electric hybrid.

RX 450h+ Luxury AWD shown in Matador Red Mica (left; limited availability), RX 500h F SPORT Performance AWD shown in Iridium⁶ (center), RX 350 Luxury AWD shown in Cloudburst Gray⁶ (right)





















RX F SPORT Performance shown in Copper Crest⁶



More than a concept. A statement. The 2025 RX delivers an uncompromising vision of style, luxury and performance. From its expressive front fascia to its elegantly shaped body, this SUV is designed to leave an indelible impression. And for those who aren't afraid to flex their more daring side, three distinct F SPORT models—including the new RX F SPORT Design—bring added edge to every road.

SET YOUR NEXT BENCHMARK

Find what inspires you in the 2025 Lexus RX.



CRAFTED FORTHE HUMAN TOUCH

Experience a cabin tailored to the highest standards of all: yours.

Leave distractions behind. When crafting the interior of the RX, Lexus designers focused on creating a space that is open and inviting, with ready access to the things a driver needs most. Front seats offer an ideal blend of comfort and support, and for the driver, an ergonomically shaped steering wheel and intuitive controls fall easily to hand. And an elegantly concealed console storage area and available wireless phone-charging tray⁷ help provide easy access to all those important day-to-day items.



RX F SPORT Performance shown with Rioja Red leather and Dark Graphite Aluminum interior trim



REDEFINE YOUR COMFORT ZONE

The RX offers a spacious cabin with a dramatic take on personal luxury.

The best luxury is that which can be shared. That's why the RX rewards the driver and all passengers with indulgent details that include available semi-aniline leather-trimmed seating and Ash Bamboo trim. This ultimate comfort extends to the shape of the interior itself, with everything from the door panels and seatbacks shaped to help maximize interior space.

PANORAMA ROOF

An available retractable panorama glass roof is seamless on the outside and helps elevate the entire cabin experience inside with more natural light.

RX Luxury shown with Macadamia semi-aniline leather and Ash Bamboo interior trim



GENEROUS CARGO SPACE

When it comes to life's greatest journeys, one size doesn't fit all. That's why the RX features a spacious cargo area. Its low floor helps ease the loading and unloading of everything from groceries to gear. And when more room is needed, the 40/20/40-split rear seats can fold down to help accommodate larger objects.

POWER REAR DOOR WITH KICK SENSOR


The available Power Rear Door with Kick Sensor^o can be opened and closed using a button on the key fob, on the door lid or next to the steering wheel. For added convenience when your hands are full, the integrated kick sensor allows you to open the door by simply kicking your foot under the rear bumper.

TAKE IT ALL WITH YOU

With its spacious cargo area, the RX has room for all the things that matter most.



RX F SPORT Performance shown with Black leather interior trim




AMBIENT LED ILLUMINATION

Adding intrigue to the interior, available thematic ambient LED lighting can be tailored to suit one's mood with 14 preset themes or your own personalized selection, and can brighten and dim in a coordinated series to welcome the driver into the RX. Soft lighting also illuminates the area surrounding the vehicle the moment you approach, for added visibility and peace of mind.

MULTI-ZONE CLIMATE CONTROL

Customize the climate around you. Individual settings allow the driver and front passenger to adjust their preferred temperatures. And the three-zone climate-control system allows the driver and passengers to fine-tune climate settings for the rear. To help ensure the cabin air stays fresh, an available smog-sensing climate-control system automatically switches into recirculation mode if it senses high levels of pollutants outside.





STUNNING *IN EVERY DETAIL*

When you're obsessed with perfection, everything matters. That's why the RX offers an abundance of unique extras to indulge and inspire.


Experience a cabin informed by thoughtfulness. A space that offers natural materials of extraordinary beauty. From the available semi-aniline leather trim to the Black Open-Pore Wood accents, every detail has been meticulously crafted to feel just right.

HEATED AND VENTILATED SEATING

Every RX features multistage heated front seats with available ventilation for optimized comfort, regardless of the weather. Available heated and ventilated rear outboard seating helps ensure your passengers can ride in complete, personalized luxury.

EXCEPTIONAL CRAFTSMANSHIP

Among its crafted touches, the available interior leather trim is carefully selected from around the world, and only a fraction is considered worthy. The available semi-aniline leather trim is dyed all the way through, unlike leathers with conventional surface dyes. A higher grade of leather must also be used, since imperfections cannot be hidden.



RX 450h+ AWD shown in Nori Green



Every facet of the RX, from the engine to the suspension to the chassis itself, has been analyzed to ensure that it delivers a superior driving experience. Its chassis has been engineered to be light, low and strong, and is paired with an expertly tuned suspension to deliver agile handling and a ride that's as smooth as it is responsive. When combined with an array of performance features and all-wheel drive capability, the result is a crossover that does more than run the show. It stops it.

DARINGLY REFINED

The RX is engineered to turn corners and overturn convention, so you can forge a deeper connection with your drive.



POWER, REIMAGINED.

The RX goes beyond all expectations with four advanced powertrains.

Experience the powerful side of luxury. The RX offers four distinct powertrains, each finely tuned to deliver the dynamic performance you desire. Its 2.4-liter turbocharged in-line 4 is rated at 275 horsepower³ and features a flat torque curve to help you more easily access its 317 lb-ft of torque. Or opt for the 2.5-liter hybrid powertrain, which pairs 246 net combined horsepower³ and 233 lb-ft of torque with undeniable fuel efficiency. And the RX Plug-in Hybrid provides a full EV driving experience for short trips, and hybrid fuel efficiency for those longer journeys.

For the greatest thrill offered in an RX, the FSPORT Performance boasts an exclusive electrified powertrain. Featuring a 2.4-liter turbocharged gasoline engine, a high-output battery and two electric motors, it produces 366 net combined horsepower³ and 406 lb-ft of torque. It delivers a drive unlike anything you've experienced and helps make the RX FSPORT Performance our fastest, most powerful RX.



RX Hybrid Luxury shown in Nightfall Mica (left), RX F SPORT Performance shown in Copper Crest⁶ (right)

27



THE RX PLUG-IN HYBRID

Experience the best of all worlds. The comfort of a purely electric drive⁵ for short trips. The rush of instantaneous electrified torque. And the go-anywhere confidence you get with proven hybrid technology. This is the Lexus RX 450h+ Luxury AWD plug-in hybrid.

It starts with a generously equipped RX Luxury grade and adds a proven 2.5-liter in-line four-cylinder gasoline engine, a high-density lithium-ion battery pack and an advanced all-wheel drive system. With a full charge, the RX 450h+ has an EPA-estimated 37 miles of all-electric driving range⁵ and an EPA-estimated 83 MPGe. And when your journey takes you beyond the plug, the RX 450h+ can seamlessly continue to operate in hybrid mode and has an EPA-estimated 35-MPG combined. So plug in on your schedule and see where your roads take you.



RX 450h+ Luxury AWD shown in Iridium⁶



RX F SPORT Performance shown in Iridium⁶

ALL-WHEEL DRIVE. *ALL-WEATHER CONFIDENCE.*

Available electronically controlled full-time all-wheel drive doesn't just handle the road; it reacts to it. Monitoring surface conditions in real time, this system can automatically shift engine power between the RX's front and rear axles, and can send as much as 50% of available power to the rear wheels when needed. And on the RX Hybrid and RX Plug-in Hybrid models, the electronic all-wheel drive system features a rear electric motor that delivers instantaneous torque to the rear wheels when you need it.

THE RX F SPORT HANDLING

In addition to more aggressive styling inside and out, the RX F SPORT Handling boasts features that deliver even more control and exhilarating intensity. It is equipped with the same available Adaptive Variable Suspension found in high-performance Lexus vehicles, allowing you to customize the shock absorber settings for improved ride comfort or reduced body lean as you enter and exit turns. Steering-wheel-mounted paddle shifters put thrilling performance right at your fingertips, offering lightning-fast upshifts and heart-racing split-second downshifts.



RX F SPORT Handling AWD shown in Grecian Water



UNDENIABLE POWER

Building upon the impressive F SPORT Handling, the RX 500h F SPORT Performance AWD is engineered to take exhilaration to even greater heights. Its electrified powertrain combines a potent 2.4-liter turbocharged engine with a high-capacity battery that powers a front-mounted electric motor and an 80-kW high-output rear electric motor. The result: an astonishing 366 net combined horsepower³ and an impressive 0-to-60 time of 5.9 seconds. And with its rigid chassis, Adaptive Variable Suspension and performance-inspired interior, this SUV can deliver thrills like no other.

RX F SPORT Performance shown in Copper Crest⁶

34

DIRECT4 ALL-WHEEL DRIVE

Fundamental to this RX's expression of performance is its innovative DIRECT4 all-wheel drive system, which utilizes a high-output electronic axle (eAxle) to help drive the rear wheels. Highly intelligent, this system constantly monitors how each individual wheel is interacting with the road, imperceptibly shifting power as needed to optimize traction and heighten your feeling of control. Not only does this system help provide instantaneous power off the line, it also can seamlessly shift the character of the vehicle to better reflect the needs of your drive. Relaxing when you want it. Engaging when you desire it. This is driving, evolved.

THE POWERFUL RX F SPORT PERFORMANCE

Offering a daringly bold vision of what performance can be, this is our fastest and most powerful RX.





THE 2025 BLACK LINE SPECIAL EDITION

A bold expression of performance, crafted for the select few.

Limited to just 500 units in the U.S. in 2025, the RX Black Line Special Edition builds upon the thrilling RX 500h F SPORT Performance AWD with a host of distinguished exterior upgrades, including black accents, 21-inch split-five-spoke alloy wheels with Black finish, orange brake calipers and Incognito exterior color. Illuminated front door sills and side puddle lamps shine additional light on this SUV's undeniable style. And inside, gray contrast stitching accents the perforated Black leather-trimmed seating.





RX Black Line Special Edition shown in Incognito

RX F SPORT Performance shown with Rioja Red leather and Dark Graphite Aluminum interior trim

FIND YOURSELF IN THE SEAT OF POWER

Forging a deeper connection between driver and car: This is the philosophy that goes into crafting the driver-focused cockpit of the RX F SPORT Handling and F SPORT Performance. In addition to exclusive race-inspired instrumentation and bold aluminum accents, you'll find performance upgrades, including bolstered front sport seats, a perforated leather-trimmed sport steering wheel and shift knob, aluminum pedals and more.

FSPORT BOLSTERED SEATS


Signature race-inspired F SPORT bolstered seats provide the ideal posture, control and visibility for enhanced driving performance. Designed to contour to the needs of the driver, their low position helps place the driver's hip point as close as possible to the vehicle's center of gravity for a more dynamic driving experience.

A THRILL RIDE FOR ALL

For a passionate driving experience all can appreciate, FSPORT-exclusive details can be found throughout the interior. Headrests are embossed with the FSPORT logo. And available Rioja Red leather trim adorns the front and rear seats, and adds accents of bold color across the center console, door panels and armrests.







RX Luxury shown with Black semi-aniline leather and Black Open-Pore Wood interior trim

ON THE CUTTING EDGE

With features including Lexus Interface, an available 14-inch touchscreen and wireless connectivity, the RX offers a suite of technologies that are sure to inspire.



What if there was an available technology so intuitive that having more of it actually felt like less? So intelligent that, over time, it learned from people rather than forcing people to learn how to use it? See more and do more with our most intelligent and capable voice recognition system¹² to date. Access your favorite iPhone^{®13} apps via wireless Apple CarPlay^{®14} integration. For added convenience, an available 14-inch touchscreen multimedia display is intuitively placed to provide easier access to Lexus Interface.¹




OF CONNECTIVITY


THE DEFINITIVE STANDARD


Experience technology so intuitive and personal, it feels like an extension of you.


Go beyond interaction. Experience connection, where technology can learn to understand you. Case in point: Lexus Interface¹ seamlessly connects you via touchscreen—or voice—to the many benefits of an active Drive Connect¹5 trial or subscription. Its Intelligent Assistant feature gets smarter over time, and Cloud Navigation offers more accurate directions. Plus, it includes the convenience of the Profiles feature, which allows different drivers to create personalized settings that can be used across vehicles equipped with Lexus Interface. The product of relentless imagination and human-centered design, this is technology as it should be.

 $RX\,F\,SPORT\,Performance\,shown\,with\,14-inch\,touch screen\,display\,and\,Rioja\,Red\,leather\,and\,Dark\,Graphite\,Aluminum\,interior\,trim\,Aluminum\,$









COMMAND CENTRAL CENTERED AROUND THE DRIVER

Experience connected technology at your fingertips and at the forefront of driver convenience.

WIRELESS ANDROID AUTO

With wireless Android Auto™¹6 compatibility, you can connect your Android™ phone to experience your apps on the vehicle's touchscreen multimedia display. Play your music via your favorite apps such as Spotify®¹7 and Pandora,® send messages through a range of commonly used apps like WhatsApp,® navigate with Google Maps,¹8 and request information—all with your voice. Just say "Hey Google" to get started. For added convenience, Android Auto can also help shorten your commute by automatically finding alternate routes if it detects heavy traffic.

WIRELESS APPLE CARPLAY

With wireless Apple CarPlay^{®14} integration, you can access the same familiar interface from your iPhone[®] through the vehicle's touchscreen multimedia display. Simply connect your iPhone to get directions, make calls, send and receive messages via Siri,^{®19} and get access to your favorite apps like Waze,[®] Spotify and Apple Audiobooks.

DIGITAL KEY

Share vehicle access via the Lexus app. With an active Remote Connect 20 trial or subscription (4G network dependent), the available Digital Key 20 feature makes it simple for you and up to seven friends to lock, unlock and start your RX by smartphone.

DIGITAL REARVIEW MIRROR

The available Digital Rearview Mirror can help increase your field of vision via a high-definition camera that's designed to provide an unobstructed view of the road behind you. Simply toggle the lever to switch between analog and digital mirror modes.

WIRELESS PHONE CHARGING

In addition to the convenience of wireless connectivity, the RX offers front seat occupants the ability to charge their device wirelessly⁷ when it is tucked into the centrally located storage tray.

HEAD-UP DISPLAY

To help keep your focus on the road ahead, an available 10-inch Head-Up Display projects key information, such as current vehicle speed or specific navigation directions, at customizable heights onto the windshield.

DIGITAL LATCH WITH SAFE EXIT ASSIST

Experience where intuitive meets protective. This innovation²¹ is designed to warn of motorists and cyclists approaching from the rear to help prevent the door from opening until conditions are determined to be clear.

TRAFFIC JAM ASSIST

Like cruise control for when traffic isn't cruising. When Lane Tracing Assist 22 is activated on a controlled-access freeway, available Traffic Jam Assist 23 can monitor surrounding traffic in condensed, low-speed driving situations and automatically move forward and brake as needed to keep a preset following distance behind the preceding vehicle. In addition to providing hands-free steering assistance, this system can automatically bring the vehicle to a complete stop, then resume its path of travel as forward traffic begins to move. Active Drive Connect 14 trial or subscription required (4G network dependent).

DELIVERY AND TECHNOLOGY SPECIALISTS

To help you get the most out of these and other features in your new Lexus, a Vehicle Delivery Specialist will walk you through nearly every setting and function you desire. And to answer questions that arise after delivery, a Vehicle Technology Specialist can offer expert guidance in person or without you ever leaving the driveway via camera-enabled apps like FaceTime. Learn more about these services at lexus.com/specialists.



MARK LEVINSON PUREPLAY SURROUND SOUND

Unlock a deeper appreciation of sound and experience music in its highest fidelity with available Mark Levinson ^{®24} PurePlay Surround Sound. Boasting 1,800 watts and 21 speakers meticulously positioned throughout the cabin, this bespoke system envelops you in a three-dimensional soundscape that's crafted by the same masters who engineer six-figure home audio systems.

21 speakers

1,80C



 $RX\ Luxury\ shown\ with\ Black\ semi-aniline\ leather\ and\ Black\ Open-Pore\ Wood\ interior\ trim$

PEACE OF MIND,

STANDARD.

Lexus Safety System+ 3.0 includes an integrated suite of standard active safety equipment and convenience features.²

PRE-COLLISION SYSTEM WITH PEDESTRIAN DETECTION

Pre-Collision System with Pedestrian Detection 25 can alert you to certain potential collisions and may automatically brake.

FULL-SPEED RANGE DYNAMIC RADAR CRUISE CONTROL

Dynamic Radar Cruise Control²⁶ helps maintain a preset distance from the vehicle ahead of you, from highway speeds down to a full stop.

LANE DEPARTURE ALERT WITH STEERING ASSIST

Lane Departure Alert with Steering Assist²⁷ may alert you to inadvertent lane departures and make minor steering corrections to help keep you in your lane.

LANE TRACING ASSIST

Lane Tracing Assist²² helps you center the vehicle within its lane while Dynamic Radar Cruise Control is active.

ROAD SIGN ASSIST

Road Sign Assist²⁸ can recognize certain road signs and display them to you inside the vehicle.

AUTOMATIC HIGH BEAMS

Automatic High Beams²⁹can automatically toggle between high and low beams based on the vehicle's surroundings.

PROACTIVE DRIVING ASSIST

Proactive Driving Assist³⁰ may provide gentle braking and/or steering to help control distance between your vehicle and a vehicle, pedestrian, or bicyclist ahead of you.



275

RX350

HORSEPOWER³ TURBOCHARGED 2.4-LITER **IN-LINE 4 ENGINE**

LB-FT TORQUE

FWD or AWD

8-SPEED ELECTRONICALLY CONTROLLED

TRANSMISSION

 $7.6 \, \text{FWD} / 7.2 \, \text{AWD}$ 0-60 MPH (SEC)11

22/29/25 FWD 37/34/36 21/28/24 AWD

EPA-ESTIMATED MPG³¹

RX 350h AWD

NET COMBINED

HORSEPOWER³ 2.5-LITER

HYBRID ELECTRIC DRIVE

IN-LINE 4 ENGINE + LEXUS

246

233

LB-FT TORQUE

AWD

CONTINUOUSLY

TRANSMISSION

0-60 MPH (SEC)11

CTY / HWY / CMB

EPA-ESTIMATED MPG31

VARIABLE

RX 450h+ AWD

RX 500h AWD

HORSEPOWER³ 2.5-LITER IN-LINE 4 ENGINE + LEXUS PLUG-IN HYBRID ELECTRIC DRIVE

366

NET COMBINED HORSEPOWER³ TURBOCHARGED 2.4-LITER IN-LINE 4 ENGINE + LEXUS HYBRID ELECTRIC DRIVE

LB-FT TORQUE

AWD

DIRECT4 AWD

CONTINUOUSLY VARIABLE TRANSMISSION

6-SPFFD ELECTRONICALLY CONTROLLED TRANSMISSION

0-60 MPH (SEC)11

27/28/27 CTY / HWY / CMB EPA-ESTIMATED MPG31

37_{MILES} FPA-FSTIMATED ALL-ELECTRIC DRIVING RANGE⁵

EPA-ESTIMATED MPGe10

0-60 MPH (SEC)11

83

WHEELS

19-in

RX, Premium

Five-spoke alloy wheels with Dark Gray Metallic and machined finish STANDARD



10-spoke alloy wheels with Matte Black finish STANDARD F SPORT Performance



21-in

20-spoke alloy wheels with Dark Gray Metallic and machined finish

STANDARD Premium+



21-in

20-spoke alloy wheels with Dark Gray Metallic finish[†] AVAILABLE Premium



21-in

20-spoke alloy wheels with Dark Premium Metallic finish STANDARD Luxury



10-spoke alloy wheels with Gloss Black Metallic finish STANDARD F SPORT Design F SPORT Handling





Split-10-spoke alloy accessory³² wheels with Gray Metallic finish AVAILABLE

FSPORT Performance

DIMENSIONS

OVERALL LENGTH 192.5 IN / WHEELBASE 112.2 IN / WIDTH 75.6 IN (MIRRORS FOLDED) / HEIGHT 67.3 IN / TREAD WIDTH F/R 65.2/66.5 IN CARGO VOLUME, SEATS UP/DOWN 29.6/46.2 CU FT8 / FRONT LEGROOM 41.1 IN / REAR LEGROOM 37.4 IN

[†]Feature not available on all vehicles. See your Lexus dealer for details.

RX F SPORT Performance shown in Ultra White⁶

FEATURES



RX (RX 350/RX 350h)

Standard features:

Multi-link rear suspension

NuLuxe® interior trim

8-way power-adjustable driver's and

front passenger's seats

Interior ambient illumination

Multi-zone climate control

Heated front seats

Paddle shifters

Power tilt-and-telescopic steering column

Power rear door

19-in five-spoke alloy wheels with Dark Gray Metallic and machined finish

LED foglamps

12.3-in multi-information display

Lexus 12-speaker Premium Sound System

Wireless Apple CarPlay®14 integration

Wireless Android Auto^{TM16} compatibility

Lexus Safety System+ 3.0²

Intuitive Parking Assist with Auto Braking³³

Digital Latch with Safe Exit Assist²⁰

Lexus Interface¹ with 9.8-in touchscreen display

Safety Connect¹ and Service Connect¹ with up to 10-year trial*

Remote Connect¹ 3-year trial*

Wi-Fi Connect¹ (AT&T hotspot) with up to 30-day/3GB trial*

Drive Connect¹ with Cloud Navigation, Intelligent Assistant and Destination Assist available by subscription*

Lexus app (Remote Connect¹ trial with vehicle start, service scheduling, Vehicle Health Reports/Alerts¹ and more)

Complimentary scheduled maintenance services.³⁴ (Please refer to the *Warranty and Services Guide* for details.)

Options

Power tilt-and-slide moonroof and aluminum roof rails

3,500-lb towing capacity³⁵ (additional equipment required)

Cold Area Package: Windshield wiper de-icer, heated steering wheel

Technology Package: Wireless phone charger, Digital Key²⁰ (active Remote Connect²⁰ trial or subscription required)*



PREMIUM (RX 350/RX 350h)

Includes RX features, and adds or replaces:

Power tilt-and-slide moonroof

Aluminum roof rails

Heated and ventilated front seats

Heated wood- and leather-trimmed steering wheel

Lexus Memory System for driver's seat, steering wheel and outer mirrors

Wireless phone charger⁷

Easy-access power driver's seat

Windshield wiper de-icer

Options

21-in 20-spoke alloy wheels with Dark Gray Metallic finish[†]

Lexus Interface¹ with 14-in touchscreen display + Drive Connect¹ with Cloud Navigation, Intelligent Assistant and Destination Assist 3-year trial*

Power Rear Door with Kick Sensor⁹

Digital Key 20 (requires Remote Connect 20 subscription; 3-year trial included)*

120V AC outlet³⁶ (RX 350h)

Convenience Package: Panoramic View Monitor;³⁷ Traffic Jam Assist^{†23} (requires Drive Connect¹⁵ subscription; 3-year trial included)*

Kick Sensor and Tow Package[†]: Power Rear Door with Kick Sensor; tow hitch, 35 3,500-lb towing capacity 35 (additional equipment required)



PREMIUM+ (RX 350/RX 350h)

Includes Premium features, and adds or replaces:

Lexus Interface¹ with 14-in touchscreen display

Drive Connect¹ with Cloud Navigation, Intelligent Assistant and Destination Assist 3-year trial*

21-in 20-spoke alloy wheels with Dark Gray Metallic and machined finish

Leather-trimmed interior

Thematic Ambient Illumination

Multi-zone climate control with automatic recirculation mode

Options

Panorama glass roof

Mark Levinson®24 PurePlay Surround Sound†

120V AC outlet³⁶ (RX 350h)

Power Rear Door with Kick Sensor⁹

Convenience Package: Panoramic View Monitor;³⁷ Traffic Jam Assist^{†23} (requires Drive Connect¹⁵ subscription; 3-year trial included);* Advanced Park^{†38}

Technology Package: Digital Key²⁰ (requires Remote Connect²⁰ subscription; 3-year trial included),* Head-Up Display,† Digital Rearview Mirror†

Kick Sensor and Tow Package[†]: Power Rear Door with Kick Sensor, 5 tow hitch, 35 3,500-lb towing capacity 35 (additional equipment required)



LUXURY (RX 350/RX 350h/RX 450h+)

Includes Premium+ features, and adds or replaces:

Driver's and front passenger's 10-way power seats

Heated and ventilated power rear seats

Radiant front knee heater (RX 450h+)

Semi-aniline leather interior trim

Ultrasuede^{®39} interior door trim

Luxury seat design

Front passenger's seat power slide/recline shoulder switch (RX 450h+)

Lexus Memory System for driver's and front passenger's seats, steering wheel and outer mirrors (RX 450h+)

4-way lumbar support for driver and passenger

Head-Up Display

Triple-Beam LED headlamps

Panorama glass roof

21-in 20-spoke alloy wheels with Dark Premium Metallic finish

120V AC outlet³⁶ (RX 450h+)

Options

Mark Levinson PurePlay Surround Sound

Advanced Park with Remote Park³⁸ (RX 350h and RX 450h+)

Power Rear Door with Kick Sensor⁹

120V AC outlet³⁶ (RX 350h)

Convenience Package: Panoramic View Monitor;³⁷ Traffic Jam Assist²³ (requires Drive Connect¹⁵ subscription; 3-year trial included)* (RX 350, RX 350h, RX 450h+); plus Advanced Park on RX 350³⁸

Technology Package: Digital Key²⁰ (requires Remote Connect²⁰ subscription; 3-year trial included);* Digital Rearview Mirror

Kick Sensor and Tow Package: Power Rear Door with Kick Sensor; tow hitch, 35 3,500-lb towing capacity 35 (additional equipment required) (RX 350, RX 350h)

53

^{*4}G network dependent. †Feature not available on all vehicles. See your Lexus dealer for details.

FEATURES



FSPORT DESIGN (RX 350/RX 350h)

Includes Premium features, and adds or replaces:

F SPORT front fascia, grille and rear valance

21-in 10-spoke alloy wheels with Gloss Black Metallic finish

Black roof rails and side-mirrors

Options

Lexus Interface¹ with 14-in touchscreen display + Drive Connect¹ with Cloud Navigation, Intelligent Assistant and Destination Assist 3-year trial*

Power Rear Door with Kick Sensor⁹

Digital Key²⁰

120V AC outlet³⁶ (RX 350h)

Convenience Package: Panoramic View Monitor;³⁷ Traffic Jam Assist²³ (requires Drive Connect¹⁴ subscription; 3-year trial included)*

Kick Sensor and Tow Package: Power Rear Door with Kick Sensor; tow hitch, 35 3,500-lb towing capacity 35 (additional equipment required)



F SPORT HANDLING (RX 350)

Includes F SPORT Design features, and adds or replaces:

Aluminum pedals

Dark Graphite Aluminum interior trim

F SPORT Performance-inspired instrumentation

F SPORT interior featuring front seats with enhanced bolsters, perforated leather-trimmed steering wheel and shift knob

Heated F SPORT steering wheel

Ultrasuede interior door trim

Thematic Ambient Illumination

Head-Up Display

Multi-zone climate control with automatic recirculation mode

Door scuff plate with white F SPORT logo

Opposed 6-piston aluminum front brake calipers

Adaptive Variable Suspension

Options

Triple-Beam LED headlamps

Panorama glass roof

Lexus Interface¹ with 14-in touchscreen display + Drive Connect¹ with Cloud Navigation, Intelligent Assistant and Destination Assist 3-year trial*

Mark Levinson PurePlay Surround Sound (includes Lexus Interface¹ with 14-in touchscreen display and Drive Connect¹ trial listed above)

Power Rear Door with Kick Sensor⁹

Convenience Package: Panoramic View Monitor;³⁷ Traffic Jam Assist²³ (requires Drive Connect¹⁵ subscription; 3-year trial included);* Advanced Park³⁸

Technology Package: Digital Key²⁰ (requires Remote Connect²⁰ subscription; 3-year trial included),* Digital Rearview Mirror

Kick Sensor and Tow Package: Power Rear Door with Kick Sensor;⁹ tow hitch,³⁵ 3,500-lb towing capacity³⁵ (additional equipment required)



FSPORT PERFORMANCE

Includes F SPORT Handling features, and adds or replaces:

Vehicle Dynamics Integrated Management⁴⁰ with Dynamic Rear Steering

Panorama glass roof

21-in 10-spoke alloy wheels with Matte

Black finish

Black brake calipers

Color-keyed rocker panels and rear valance

Door scuff plate with black F SPORT logo

Leather-trimmed seats

Active Sound Control

Lexus Interface¹ with 14-in touchscreen display + Drive Connect¹ with Cloud Navigation, Intelligent Assistant and Destination Assist 3-year trial*

Options

21-in split-10-spoke alloy accessory $^{\rm 32}$ wheels with Gray Metallic finish

Heated and ventilated power rear seats

Triple-Beam LED headlamps

Mark Levinson PurePlay Surround Sound (includes Lexus Interface¹ with 14-in touchscreen display and Drive Connect¹ trial listed above)

 $120V\ AC\ outlet^{36}$

Power Rear Door with Kick Sensor⁹

Convenience Package: Panoramic View Monitor;³⁷ Traffic Jam Assist²³ (requires Drive Connect¹⁵ subscription; 3-year trial included);* Advanced Park³⁸

Technology Package: Digital Key²⁰ (requires Remote Connect²⁰ subscription; 3-year trial included),* Digital Rearview Mirror

Kick Sensor and Tow Package: Power Rear Door with Kick Sensor;⁹ tow hitch;³⁵ 3,500-lb towing capacity³⁵ (additional equipment required)



^{*4}G network dependent. †Feature not available on all vehicles. See your Lexus dealer for details.

INTERIOR & TRIM

BLACK NULUXE, LEATHER OR SEMI-ANILINE LEATHER BLACK OPEN-PORE WOOD BIRCH NULUXE® BIRCH LEATHER MACADAMIA LEATHER MACADAMIA SEMI-ANILINE LEATHER BLACK NULUXE BLACK LEATHER BLACK SEMI-ANILINE LEATHER • RIOJA RED NULUXE RIOJA RED LEATHER PEPPERCORN SEMI-ANILINE LEATHER PALOMINO NULUXE PALOMINO LEATHER

EXTERIOR

ULTRA WHITE*	EMINENT WHITE PEARL*	IRIDIUM*	CLOUDBURST GRAY*	COPPER CREST*	CAVIAR	NOR! GREEN PEARL	GRECIAN WATER	NIGHTFALL MICA	MATADOR RED MICA
•	•		••			•	•	•	•
				<u> </u>				<u>_</u>	<u>*</u>
	A	<u> </u>	<u> </u>	A	<u> </u>	A		A	A
•*	• ■	•≡•*	•≡•*	∎ • ★	∙≡◆★	• ■	•*	• ■	• ■
•	A	A •	A •	A	A	A		A	A
	•	•	•	•		*		•	•
*		*	*						
•					•				
		*						*	_
	~ _	• =				• II		• I	• •

ACCESSORIES

The Lexus accessory line⁴¹ is as elegant and well-crafted as your exquisitely designed Lexus vehicle. And ours are the only Lexus accessories that are warranted for up to 48 months/50,000 miles³² and honored at every Lexus dealership in the nation. For more, please visit lexus.com/accessories.















- A Activity mount
- B All-weather cargo tray⁸
- C All-weather floor liners⁴²
 Alloy wheel locks
 Ball mount³⁵
 Body side moldings
 Cargo net⁸
 Carpet cargo mat⁸
 Carpet floor mats⁴²
 - Coin holder / Ashtray cup
 Door edge film by 3MTM
 Door edge guards
- Emergency assistance kit First aid kit
- D Illuminated door sills
- E Illuminated trunk sill
 Key gloves with Lexus logo
 Lexus Universal Tablet Holder
 Mudguards
 Paint protection film by 3MTM43
 Rear bumper protector
- F Roof rack cross bars
 Running boards
 Side puddle lamps
 Tow hitch receiver with ball mount³⁵

F SPORT ACCESSORIES

Carpet cargo mat⁸

G Illuminated door sills
Illuminated trunk sill
Key gloves with F logo

DISCLOSURES

WARRANTY Four-year/50,000-mile Lexus Limited Warranty. Six-year/70,000-mile Powertrain Warranty. Six-year/unlimited-mileage Corrosion Perforation Warranty. Eight-year/100,000-mile Hybrid System Warranty. Ten-year/150,000-mile Hybrid Battery Warranty. All warranties with zero deductible. See the RX Warranty and Services Guide at your Lexus dealer for details.

1. Lexus Interface Services depend on certain factors outside of Lexus' control in order to operate, including 4G network availability, a cellular connection and GPS signal. Without any one or more of these things, operability may be limited or precluded, including access to response center and emergency support. Services vary by vehicle and are subject to change at any time without notice. Services require account registration through the Lexus app and acceptance of the Connected Services Terms of Use at Lexus - Connected Services Terms of Use and Master Data Consent. Data charges may apply. For Lexus Interface Services vehicle-generated data collection, use, sharing and retention practices and agreements, see https://www.lexus.com/privacyvts. All trials begin on original purchase or lease date of new vehicle, with the exception of Wi-Fi for which trial begins at time of activation. Paid subscription required after trial (if applicable). For Safety Connect, stolen vehicle police report required to use Stolen Vehicle Locator. Automatic Collision Notification activates only in limited circumstances. Remote start/stop and/or lock/unlock and other features of Remote Connect are only available on select models. Use only if aware of circumstances surrounding vehicle and it is legal and safe to do so (e.g., do not remotely start a gas-engine vehicle in an enclosed space or if vehicle is occupied by a child). Drive Connect service not available in every city or roadway. For Service Connect, information provided is based on the last time data was collected from vehicle and is not real-time data. Wi-Fi Connect service not available everywhere or in every vehicle. Valid in contiguous U.S. and Alaska. Up to 5 devices supported. Integrated Streaming requires subscription for third-party provider services. Wi-Fi Connect trial (if applicable) begins at time of enrollment and expires the earlier of: 3GB of data is used or 30 days after enrollment. 2. Lexus Safety System effectiveness depends on many factors including road, weather and vehicle conditions. Drivers are responsible for paying attention to their surroundings and driving safely. See Owner's Manual for limitations. 3. Ratings achieved using required premium unleaded gasoline w/ an octane rating of 91 or higher. If premium fuel is not used, performance will decrease. Horsepower may vary depending on accessories added to vehicle. 246 net combined horsepower for RX 350h. 304 net combined horsepower for RX 450h+. 366 net combined horsepower for RX 450h and the co RX 500h. 4. EPA-estimated 37 city/34hwy/36comb MPG rating for 2025 Lexus RX 350h AWD. Use for comparison purposes only. Your mileage will vary for many reasons, including your vehicle's condition and how/where you drive. See www.fueleconomy.gov. 5. EPA-estimated 37-mile all-electric driving range rating for 2025 Lexus RX 450h+ on a full charge. Operates at speeds up to 84 mph. For comparison purposes only. Mileage will vary for many reasons, including vehicle's condition and how/where you drive. Battery capacity also decreases with time and use which will reduce range. See www.fueleconomy.gov 6. Cloudburst Gray, Copper Crest, Eminent White Pearl, Iridium and Ultra White available for an additional charge. 7. Wireless charging may not be compatible with all mobile phones, smart devices, tablets, e-readers, MP3/WMA players and like products. 8. Cargo and load capacity limited by weight and distribution. Always properly secure cargo and cargo area. 9. Water, weather, dirt, and other conditions may cause the hands-free power liftgate sensor to not operate properly. See Owner's Manual for limitations. Installation of a tow hitch receiver or other accessories located near the rear bumper or side door kick sensors, may require disabling or removing the kick sensor, and the sensor operation setting in your vehicle should be turned off. See Owner's Manual for limitations. 10. EPA-estimated 83 comb MPGe rating for 2025 Lexus RX 450h+. MPGe is the EPA equivalent of gasoline fuel efficiency for electric operation. EPA-estimated 35 combined gas-only MPG rating. Use for comparison purposes only. Your MPGe/MPG will vary for many reasons, including your vehicle's condition and how/where you drive. See www.fueleconomy.gov. 11. Performance figures are for comparison only and were obtained with prototype vehicles by professional drivers. 12. Voice recognition capabilities vary by head unit. 13. iPhone is a registered trademark of Apple Inc. All rights reserved. 14. Apple CarPlay requires a compatible iPhone with an active data plan. Check compatibility at https://www.apple.com/ios/carplay/. Operability depends on network availability, a cellular connection and GPS signal. Services vary by vehicle and are subject to change at any time without notice. Data charges may apply. To learn more, go to https://lexusconnectedtechnologysupport.com/lexus/home. To learn more about Lexus' connected services data collection, use, sharing and retention practices, please visit https://www.lexus.com/privacy. Apple CarPlay and iPhone are registered trademarks of Apple Inc. 15. Cloud Navigation, Intelligent Assistant, and Destination Assist (on select models) require a trial or subscription to Drive Connect. Drive Connect availability and accuracy depend on certain factors outside of Lexus' control in order to operate, including 4G network availability, a cellular connection and GPS signal. Without any one or more of these things, operability may be limited or precluded. Services may vary and are subject to change at any time without notice. Services require account registration through the Lexus app and acceptance of the Connected Services Terms of Use at Lexus - Connected Services Terms of Use and Master Data Consent. Data charges may apply. For Lexus Interface Services' vehicle-generated data collection, use, sharing and retention practices and agreements, see https://www.lexus.com/privacyvts. Trial period begins on original purchase or lease date of new vehicle. Services may vary and are subject to change without notice. Requires app download/registration, acceptance of Terms of Use and subscription after trial (if applicable). Data charges may apply. 16. Compatible Android phone and compatible active data plan required. Phone must be tethered with an approved data cable. Operability depends on network availability, a cellular connection and GPS signal. Services vary by vehicle and are subject to change at any time without notice. Data charges may apply. To learn more, go to https://lexusconnectedtechnologysupport.com/lexus/home. To learn more about Lexus' connected services data collection, use, sharing and retention practices, please visit https://www.lexus.com/privacy. Android and Android Auto are trademarks of Google LLC. 17. Subject to smartphone connectivity and capability. Apps, prices and services vary by phone carrier and are subject to change at any time without notice. Data charges may apply. Spotify is a registered trademark of Spotify Technology Holding. 18. Google Assistant requires compatible smartphone Operability depends on network availability, a cellular connection and GPS signal. Services vary by vehicle and are subject to change at any time without notice. Requires app download/registration, and acceptance of applicable terms of use. Data charges may apply. To learn more, go to https://lexusconnectedtechnologysupport.com/lexus/home. To learn more about Lexus' connected services data collection, use, sharing and retention practices, please visit https://www.lexus.com/privacy. 19. Siri[®] is a registered trademark of Apple Inc. 20. Digital Key requires active Remote Connect subscription. Remote start/stop and/or lock. unlock and other features of Remote Connect are only available on select models. Use only if aware of circumstances surrounding vehicle and it is legal and safe to do so (e.g., do not remotely start a gas-engine vehicle in an enclosed space or if vehicle is occupied by a child). Remote Connect depends on certain factors outside of Lexus' control in order to operate, including 4G network availability, a cellular connection and GPS signal. Without any one or more of these things, operability may be limited or precluded. Digital Key also requires Bluetooth connectivity. Remote Connect is included with select paid Connected Services packages. See your Lexus dealer for details. Services may vary and are subject to change without notice. Services require account registration through the Lexus app and acceptance of the Connected Services Terms of Use at Lexus - Connected Services Terms of Use and Master Data Consent. Data charges may apply. For Lexus Interface Services' vehicle-generated data collection, use, sharing and retention practices and agreements, see https://www.lexus.com/privacyvts. Trial period begins on original purchase or lease date of new vehicle. Paid subscription required after trial (if applicable). Terms of Use apply. 21. Do not rely exclusively on Safe Exit Assist. Always look for approaching traffic before exiting the vehicle. See Owner's Manual for limitations. 22. The Lane Tracing Assist (LTA) lane centering function is designed to read visible lane markers and detect other vehicles under certain conditions. It is only operational when DRCC is engaged. See Owner's Manual for limitations. 23. Traffic Jam Assist is not an automated driving system, requires driver supervision at all times, and is designed to function on controlled access freeways at speeds of 25 mph or less. Use this system in accordance with applicable laws. Requires an active subscription to Drive Connect, which depends on 4G network availability and other factors outside Lexus' control. Also requires account registration through Lexus App and acceptance of Connected Services Terms of Use at Lexus -Connected Services Terms of Use and Master Data Consent. Before operating, refer to Owner's Manual for instructions and limitations. 24. Mark Levinson is a registered trademark of Harman International Industries, Inc. 25. The Pre-Collision System (PCS) with Pedestrian Detection (PD) is designed to help reduce the crash speed and damage in certain frontal collisions involving a vehicle, a pedestrian, bicyclist or motorcyclist. PCS w/PD is not a substitute for safe and attentive driving. System effectiveness depends on many factors, such as speed, size and position of vehicle, pedestrian, bicyclist or motorcyclist, and weather, light and road conditions. See Owner's Manual for limitations. 26. Dynamic Radar Cruise Control is not a substitute for safe and attentive driving. See Owner's Manual for instructions and limitations. 27. Lane Departure Alert with Steering Assist is designed to read visible lane markers under certain conditions. It provides a visual/audible alert and slight steering force when lane departure is detected. It is not a collisionavoidance system or substitute for safe and attentive driving. Effectiveness depends on many factors including road, weather and vehicle conditions. See Owner's Manual for limitations. 28. Road Sign Assist only recognizes certain road signs. See Owner's Manual for limitations. 29. Automatic High Beams operate at speeds above approximately 21 mph. Minimum speeds may vary by model. See Owner's Manual for instructions and limitations. 30. Proactive Driving Assist (PDA) is designed to detect certain objects or curves in the road and provide gentle braking and/or steering support. PDA is not a substitute for safe and attentive driving. System effectiveness depends on many factors, such as speed, size and position of detected objects and weather, light and road conditions. See Owner's Manual for additional limitations and details 31. EPA-estimated MPG ratings. Use for comparison purposes only. Your mileage will vary for many reasons, including your vehicle's condition and how/where you drive. See www.fueleconomy.gov. 32. For accessories purchased at the time of the new vehicle purchase, the Lexus Accessory Warranty coverage is in effect for 48 months/50,000 miles from the vehicle's in-service date, which is the same coverage as the new vehicle Basic Warranty. For accessories purchased after the new vehicle purchase and installed by a Lexus dealer the coverage is 12 months for the parts and labor, regardless of mileage, from the date the accessory was installed on the vehicle, or the remainder of any applicable new vehicle warranty, whichever provides greater coverage. Accessories purchased over the counter are covered for 12 months from the date of purchase. Refer to your Lexus accessory limited warranty or documentation that accompanies accessory purchase for coverage and conditions. 33. Intuitive Parking Assist (IPA) may warn drivers of collisions with certain objects when traveling at low speeds. Drivers should visually confirm clearance during use. See Owner's Manual for limitations. 34. Lexus provides complimentary maintenance for your first two scheduled visits at the earlier of 6 months/5,000 miles and 12 months/10,000 miles. See Warranty and Services Guide for details. For Lexus vehicles registered and normally operated in the continental United States, U.S. territories and Canada.~35. Never tow beyond a vehicle's published towing capacities.~36. Rated for 1,500 watts for a single two-prong outlet. See <math>Owner's Manual for limitations.~\textbf{37.} The Panoramic View Monitor does not provide a comprehensive view of the area surrounding your vehicle. Look around to confirm clearance. See Owner's Manual for limitations. 38. Do not overly rely on Advanced Park and use only in accordance with applicable laws. Remain attentive to surroundings during use. When using Remote Park, operator must have their key fob, continuously interact w/smartphone w/Bluetooth connectivity and ensure their key fob, continuously interact w/smartphone w/Bluetooth connectivity and ensure their key fob, continuously interact w/smartphone w/Bluetooth connectivity and ensure their key fob, continuously interact w/smartphone w/Bluetooth connectivity and ensure their key fob, continuously interact w/smartphone w/Bluetooth connectivity and ensure their key fob, continuously interact w/smartphone w/Bluetooth connectivity and ensure their key fob, continuously interact w/smartphone w/Bluetooth connectivity and ensure their key fob, continuously interact w/smartphone w/Bluetooth connectivity and ensure their key fob, continuously interact w/smartphone w/Bluetooth connectivity and ensure their key fob, continuously interact w/smartphone w/Bluetooth connectivity and ensure their key fob, continuously interact w/smartphone w/smartphonesafe clearance around vehicle. Before operating, review Owner's Manual for instructions and limitations. 39. Ultrasuede is a registered trademark of Toray Industries, Inc. 40. Vehicle Dynamics Integrated Management (VDIM) is not a substitute for safe and attentive driving practices. Factors including speed, road conditions, weather and steering input can all affect whether VDIM will be effective. See Owner's Manual for limitations. 41. Accessories may vary by model year, not be available in all regions of the country, or require a special order. Please see your dealer for availability. 42. This floor liner or floor mat was designed specifically for use in your model and model year vehicle and SHOULD NOT be used in any other vehicle. To avoid potential interference with pedal operation, each liner or mat must be secured with its fasteners. Do not install a floor liner or mat on top of an existing floor liner or mat. 43. Genuine Lexus Paint Protection Film by $3M^{\text{IM}}$ is designed for specific sections of the vehicle most prone to chipping which may vary depending on vehicle model. Select applications may require an additional charge. Lexus Genuine Accessory Warranty only applies when installation is performed by a trained Lexus-approved installer. See Lexus dealer for details.

Lexus strives to build vehicles to match customer interest, and thus they typically are built with popular options and option packages. Not all options/packages are available separately, and some may not be available in all regions of the country. Lexus Interface display shown may not reflect most recent over-the-air enhancements. See lexus.com for information about options/packages commonly available in your area. If you would prefer a vehicle without any or with different options, contact your dealer to check for current availability or the possibility of placing a special order. Specifications, features, equipment, technical data, performance figures, options, and color and trim are based upon information available at time of publishing, are subject to change without notice, and are for mainland U.S.A. vehicles only. Vehicles shown may be prototypes, shown using visual effects and/or shown with options. Actual models may vary. Colors depicted may vary based on multiple factors, including ambient lighting and the format in which they are being viewed (e.g., computer, mobile device, or print). See your Lexus dealer for details. Lexus reminds you to wear seatbelts, secure children in rear seat, obey all traffic laws and drive responsibly. For more information, call 800-USA-LEXUS (872-5398) or visit lexus.com. To learn more about your financing options, contact your Lexus dealer or call Lexus Financial Services at 800-874-7050.

57

WHAT AMAZING IDEAS WILL YOU INSPIRE NEXT?

