



HEAD-TURNING DESIGN. HEART-RACING PERFORMANCE.

Experience the invigorating blend of daring coupe styling, track-proven engineering and driver-inspired connectivity. Infused with the DNA of the Lexus Racing program, this is performance born of refinement.

RC STYLES RC F STYLES RC F STYLES PERFORMANCE DESIGN TECHNOLOGY OWNERSHIP SPECS PACKAGES

BUILD YOUR RC / RC F FIND A DEALER VIEW LEXUS OFFERS



RC 300

- 241-horsepower¹ 2.0-liter turbocharged engine
- Eight-speed Sport Direct-Shift transmission

RC 300 AWD

- 260-horsepower¹ 3.5-liter V6
- All-wheel drive

RC 350

- 311-horsepower¹ 3.5-liter V6
- Available rear-wheel drive or all-wheel drive

RC FSPORT MODELS

- More dynamic F SPORT-tuned Adaptive Variable Suspension
- F SPORT interior and exterior upgrades, including digital instrumentation

RC STYLES



RCF

- F-Adaptive Variable Suspension
- Launch Control³
- Speed-activated rear wing
- 472-horsepower¹ 5.0-liter naturally aspirated V8
- Color-keyed front spoiler and rear bumper diffuser

RCF TRACK EDITION

- Brembo^{®4} carbon-ceramic brakes with red brake calipers
- 0-60 mph in 3.96 seconds⁵
- Titanium mufflers

- Incognito exterior color
- and fixed rear wing

- Carbon fiber hood, roof, front spoiler, rocker-panel splitters, rear diffuser

RC F STYLES



PURE EXHILARATION ON DEMAND

From the agile RC to the RC F SPORT with its class-exclusive available Dynamic Rear Steering⁶ to the RCF Track Edition that pushes performance to its limits, every dose of adrenaline is more powerful than the last.



PERFORMANCE







- 0-60 in 5.8 seconds^{1,7} (RC 350 RWD)
- Available Torsen^{®8} limited-slip differential

- Available 14-inch front rotors (FSPORT)
- Class-exclusive available Dynamic Rear Steering⁶

- Steering-wheel-mounted paddle shifters

- Available Drive Mode Select with Sport S+ and Custom modes

Learn more at lexus.com/RCPerformance RC PERFORMANCE



- Only naturally aspirated and largest V8 engine in its class⁹
- Michelin[®] Pilot[®] Sport 4 S tires¹⁰
- Torsen^{®8} limited-slip differential
- Titanium mufflers (Track Edition)
- Class-exclusive standard — 14.9-inch Brembo^{®4} carbon-ceramic brakes with red calipers⁹ (Track Edition)
- Learn more at


lexus.com/RCFPerformance

RC F PERFORMANCE



TURN HEADS AS QUICKLY AS CORNERS

Boasting sculpted lines and a wide, low stance-along with a driver-inspired cockpit that surrounds you with distinctive details throughout-the RC line offers multiple ways to stand out from the crowd. DESIGN



- Available orange brake calipers
- Available Premium Triple-Beam LED headlamps
- Available 19-inch wheels
- Coupe body style with wide, low stance
- Illuminated door handles

Learn more at lexus.com/RCDesign

 Exclusive Black and Yellow NuLuxe[®] interior trim color option (F SPORT) RC F SPORT interior shown with Black and Yellow NuLuxe and Dark Gray Streamlin

RC DESIGN



- High-back front sport seats
- Available Premium Triple-Beam LED headlamps
- Available orange metallic Brembo^{®4} brake calipers
- Black Alcantara^{®11} interior trim with Blue highlights and Carbon Fiber Trim (Track Edition)
- Carbon fiber hood, roof, front spoiler, rockerpanel splitters and fixed rear wing (Track Edition)

Learn more at lexus.com/RCFDesign





RCF DESIGN



CONNECTIVITY THAT PUTS YOU EVEN FURTHER IN THE LEAD

The RC and RCF don't just connect you to the road-they connect you, period. Offering the convenience of a 10.3-inch color multimedia touchscreen display that is compatible with Apple CarPlay^{®12} and Android Auto^{™13}, you're always at the center of it all.

TECHNOLOGY

RC F SPORT interior shown with White NuLuxe and Dark Gray Streamline t

ínì





- Lexus Enform Remote¹⁴ trial

PWR.VOL

- Performance-inspired instrumentation (RC F SPORT and RC F models)
- Apple CarPlay^{®12} integration
- Lexus app (engine start with active — Enform Remote trial or subscription, service scheduling and more)
- Android Auto^{™13} compatibility —
- Available 10.3-inch color ____ multimedia touchscreen display



Learn more at lexus.com/RCTechnology lexus.com/RCFTechnology TECHNOLOGY





DON'T JUST LISTEN. FEEL.

Unlock a deeper appreciation of sound-and experience music in its highest fidelity while being enveloped in a three-dimensional soundscape.

- 835 watts - (amplified power



1.1-channel architecture

- Clari-Fi^{®16} processing

TECHNOLOGY

- Lane Tracing Assist¹⁷
- Road Sign Assist¹⁸

- Lane Departure Alert with Steering Assist¹⁹

- Intelligent High Beams²⁰

- All-Speed Dynamic Radar Cruise Control²¹

- Pre-Collision System with Pedestrian Detection²²

PEACE OF MIND, STANDARD.

Our integrated suite of class-leading^{6,9} standard active safety equipment, Lexus Safety System+ 2.5²³, helps add peace of mind and convenience to every drive.



Learn more at lexus.com/RCSafety lexus.com/RCFSafety SAFETY



NOT A CAR. A LEXUS.

Lexus ownership goes far beyond the vehicle. Every new Lexus includes LexusCare-our standard suite of industry-leading services and benefits, inspired by you. In addition to benefits like complimentary maintenance²⁴ and connectivity trials, you'll enjoy dealership amenities that make you feel like a guest in our home, exclusive event invitations, special offers and more. It's how Lexus rewards the driver at every touchpoint.

OWNERSHIP



- Complimentary shuttle service²⁵
- Wi-Fi lounge

- Loaner vehicles²⁵
- Complimentary maintenance services²⁴
- Convenient pickup and delivery 25

Learn more at lexus.com/LexusCare

- Complimentary car wash²⁵

OWNER SERVICES







- Entertainment exclusives
- Elite culinary experiences
- Exclusive retailer offers
- VIP sporting event access
- Resort credits and more

Learn more at

lexus.com/LexusCare

OWNER BENEFITS

RC 300

RC 300 AWD

HORSEPOWER¹

3.5-LITER ENGINE

LB-FT OF TORQUE¹

260

6'

236

RC 350

241 Horsepower¹

IN-LINE 4 TURBOCHARGED 2.0-LITER ENGINE

258 LB-FT OF TORQUE

LB-FT OF TORQUE¹

RWD

SPEED SPORT DIRECT-SHIFT AUTOMATIC TRANSMISSION

SPEED AUTOMATIC TRANSMISSION

AWI)

STANDARD

311 Horsepower

3.5-LITER ENGINE

280 LB-FT OF TORQUE¹

RWD

SPEED SPORT DIRECT-SHIFT AUTOMATIC TRANSMISSION AWD

SPEED AUTOMATIC TRANSMISSION

7.3 (SEC)¹⁷

21/31/25 CTY / HWY / CMB EPA-ESTIMATED MPG²⁶ 6.3 ^{0-60 MPH} (SEC)^{1/7}

19/26/22

EPA-ESTIMATED MPG²⁶

 $5.8^{\,0-60\,\text{MPH}}_{\,(\text{SEC})^{\vee}}$



CTY / HWY / CMB EPA-ESTIMATED MPG²⁶ 6.0 ^{0-60 MPH} (SEC)¹⁷



CTY / HWY / CMB EPA-ESTIMATED MPG²⁶ 472 Horsepower¹

RC F

V8 5.0-LITER ENGINE

395 LB-FT OF TORQUE¹

RWD standard

SPEED SPORT DIRECT-SHIFT AUTOMATIC TRANSMISSION

4.2^{0-60 MPH} (SEC)¹⁷

16/24/19 CTY / HWY / CMB ESTIMATED MPG²⁷ 472 Horsepower¹

V8 5.0-liter engine

395 LB-FT OF TORQUE¹

RWD

SPEED SPORT DIRECT-SHIFT AUTOMATIC TRANSMISSION

3.96 ^{0-60 MPH} (SEC)⁵



CTY / HWY / CMB ESTIMATED MPG²⁷

RC STYLES





Standard features include:

- 241-horsepower¹ turbo with eight-speed paddle-shift transmission
- Rear-wheel drive
- Drive Mode Select
- Lateral performance damper (RWD)
- Steering-wheel-mounted paddle shifters
- Vehicle Dynamics Integrated Management $^{\rm 28}$
- Lexus Multimedia System²⁹ with 8.0-in touchscreen display
- Lexus Enform Safety Connect,³⁰ Service Connect,³¹ Remote,¹⁴ and Wi-Fi³² trials. Paid subscription required after trial. 4G network dependent. See lexus.com for details.
- $Bluetooth^{\circledast 33}\,and\,USB^{34}\,smartphone\,connectivity$
- Voice Command
- Apple $CarPlay^{{\mathbb R}^{12}}$ integration
- Android Auto^{TM13} compatibility
- Lexus app (available Enform Remote¹⁴ engine start, service scheduling, Vehicle Health Reports/Alerts³¹ and more)
- Lexus Safety System+ 2.5²³



RC 300 AWD

Includes RC 300 features, and adds or replaces:

- 260-horsepower $^1\mathrm{V6}$ with six-speed paddle-shift transmission
- All-wheel drive
- Heated front seats



RC 350

Includes RC 300 features, and adds or replaces:

- 311-horsepower¹ V6 with eight-speed paddle-shift transmission
- Available rear-wheel or all-wheel drive
- Cool-air intake



RC 300 F SPORT

Includes RC 300 features and Premium Package, and adds or replaces:

- F SPORT-tuned Adaptive Variable Suspension with Sport S+ and Custom drive modes
- Two-piece front brake rotors with high-friction brake pads $^{35}\,(\textrm{RWD})$
- F SPORT 19-in split-five-spoke alloy wheels with Gloss Black finish and summer tires $^{\rm 36}$
- F SPORT heated and ventilated front seats with enhanced bolsters
- F SPORT interior details, including Dark Gray Streamline trim, aluminum pedals and black headliner
- Perforated leather-trimmed shift knob and steering wheel with F SPORT logo
- F SPORT exterior styling, including unique front bumper and grille
- Performance-inspired instrumentation with sliding bezel
- Turbo-boost gauge (RWD)









RC 300 F SPORT AWD

Includes RC 300 F SPORT features and Premium Package, and adds or replaces:

- 260-horsepower $^1\,V6$ with six-speed paddle-shift transmission

- All-wheel drive

- F SPORT 19-in split-five-spoke alloy wheels with Dark Graphite finish and all-season tires



RC 350 F SPORT

Includes RC 300 F SPORT features, and adds or replaces:

- 311-horsepower $^1\,V6$ with eight-speed paddle-shift transmission

- Available rear-wheel or all-wheel drive

- Cool-air intake

RC PACKAGES

PREMIUM PACKAGE

- Lexus Memory System for driver's seat, outside mirrors and steering column
- Power tilt-and-telescopic steering column
- Heated and ventilated front seats
- Rain-sensing windshield wipers

ALL-WEATHER PACKAGE

- Headlamp washers
- Windshield wiper de-icer
- Fast-response interior heater
- Rain-sensing windshield wipers

NAVIGATION PACKAGE

- Navigation System³⁷ with 10.3-in color multimedia touchscreen display
- Lexus Enform Dynamic Navigation,³⁸ Dynamic Voice Command and Destination Assist trials.³⁹ Paid subscription required after trial. 4G network dependent. See lexus.com for details.

NAVIGATION + MARK LEVINSON AUDIO PACKAGE

Includes Navigation Package, plus:

- Mark Levinson^{®16} 17-speaker, 835-watt Premium Surround Sound

RC OPTIONS

- Intuitive Parking Assist^{40}
- Heated steering wheel
- F SPORT heated steering wheel
- Torsen^{®8} limited-slip rear differential (RC F SPORT RWD)
- Premium Triple-Beam LED headlamps
- Orange brake calipers (RC F SPORT RWD)

- Power moonroof
- Lexus Dynamic Handling with Dynamic Rear Steering and Variable Gear-Ratio Steering (RC 350 F SPORT RWD)
- Mark Levinson 17-speaker, 835-watt Premium Surround Sound





RC WHEELS



18-in

Split-five-spoke alloy wheels with Silver Metallic finish STANDARD





19-in

Split-five-spoke alloy wheels with Gloss Black finish

STANDARD RC F SPORT



19-in

Split-10-spoke alloy wheels with shiny Silver Metallic finish AVAILABLE

RCF STYLES



RC F

Standard features include:

- 472-horsepower¹V8 with eight-speed paddle-shift transmission
- Launch Control³
- Torsen^{®8} limited-slip rear differential
- F-Adaptive Variable Suspension
- $\mathsf{Brembo}^{{}_{\mathbb{R}^4}}$ six-piston front calipers and four-piston rear calipers
- Speed-activated rear wing
- Drive Mode Select with Sport S/S+ and Custom modes
- Performance-inspired instrumentation, including G-force display and lap timer
- LED headlamps and daytime running lights
- Android Auto^{™13} compatibility
- Apple CarPlay^{®12} integration
- Lexus Multimedia System²⁹ with 8.0-in touchscreen display
- 10-speaker Premium Sound System
- Lexus Enform Safety Connect,³⁰ Service Connect,³¹ Remote,¹⁴ and Wi-Fi³² trials. Paid subscription required after trial. 4G network dependent. See lexus.com for details.
- Lexus Safety System+ 2.5²³
- Vehicle Dynamics Integrated Management²⁸



RCF TRACK EDITION

Includes RC F features, and adds or replaces:

- Carbon fiber hood, roof, front spoiler, rocker-panel splitters, rear diffuser and fixed rear wing
- Titanium mufflers
- Brembo⁴ carbon-ceramic brakes with red brake calipers
- Blue Carbon Fiber interior trim
- Black and Blue Alcantara¹¹ interior trim
- SmartAccess card key⁴¹ with F logo





RCF PACKAGES

PREMIUM PACKAGE

- Power tilt-and-telescopic steering column
- Leather-trimmed interior
- Heated and ventilated front seats
- Heated steering wheel
- Rear-seat center console with cupholders
- Rear-seat center armrest with trunk pass-through
- Intuitive Parking Assist⁴⁰
- 19-in Matte Black and machined finished 20-spoke forged alloy wheels by BBS^{®42}

CARBON PACKAGE

ALL-WEATHER PACKAGE

Includes Premium Package, and adds or replaces:

- Carbon fiber roof, front spoiler, rockerpanel splitters, rear diffuser and speedactivated rear wing
- Black Carbon Fiber interior trim
- 19-in Gloss Black split-10-spoke forged alloy wheels by BBS⁴²

RCF OPTIONS

- Premium Triple-Beam LED headlamps
- Power moonroof



NAVIGATION + MARK LEVINSON AUDIO PACKAGE

- Navigation System³⁷ with 10.3-in color multimedia touchscreen display

- Lexus Enform Dynamic Navigation,³⁸ Dynamic Voice Command and Destination Assist trials.³⁹ Paid subscription required after trial. 4G network dependent. See lexus.com for details.

- Mark Levinson^{®16} 17-speaker, 835-watt Premium Surround Sound

- Windshield wiper de-icer

- Headlamp washers

- Orange metallic Brembo^{®4} brake calipers - Intuitive Parking Assist⁴⁰

RCF WHEELS



19-in

Matte Black 20-spoke forged alloy wheels by BBS^{®42} STANDARD



19-in

Matte Black with machined-finish 20-spoke forged alloy wheels by BBS⁴² STANDARD RCF with Premium Package



19-in

Gloss Black split-10-spoke forged alloy wheels by BBS⁴² STANDARD RC F with Carbon Package







19-in


Ultra-lightweight forged alloy wheels by BBS⁴²

STANDARD RC F Track Edition INCOGNITO EXTERIOR

BLACK NULUXE® INTERIOR	WHITE NULUXE INTERIOR	BLACK AND YELLOW NULUXE INTERIOR	CIRCUIT RED NULUXE INTERIOR	BLACK AND BLUE ALCANTARA® INTERIOR	BLUE CARBON TRIM
RC F SPORT	RC F SPORT	RC F SPORT	RC F SPORT	RC F TRACK EDITION	RCF TRACH

This page is meant to represent color combinations for exterior, interior seat surfaces and trims available on the RC and RC F lines. For specific combination details, which can vary by style, visit lexus.com/RCBuild or lexus.com/RCFBuild.





DARK GRAY STREAMLINE TRIM

ACK EDITION

RC F SPORT

GRECIAN WATER EXTERIOR

GLAZED CARAMEL NULUXE®	BLACK NULUXE	LINEAR DARK MOCHA WOOD	
INTERIOR	INTERIOR	TRIM	
RC	RC	RC	

This page is meant to represent color combinations for exterior, interior seat surfaces and trims available on the RC and RC F lines. For specific combination details, which can vary by style, visit lexus.com/RCBuild or lexus.com/RCFBuild.




LINEAR ESPRESSO WOOD TRIM

RC

ULTRASONIC BLUE MICA 2.0* EXTERIOR

BLACK NULUXE® INTERIOR	WHITE NULUXE INTERIOR	BLACK AND YELLOW NULUXE INTERIOR	BLACK LEATHER INTERIOR	WHITE AND BLACK LEATHER INTERIOR	CIRCUIT RED AND BLACK LEATHER INTERIOR	DARK GRAY STREAMLINE TRIM	
RC F SPORT	RC F SPORT	RC F SPORT	RC F	RC F	RC F	RC F SPORT	

This page is meant to represent color combinations for exterior, interior seat surfaces and trims available on the RC and RC F lines. For specific combination details, which can vary by style, visit lexus.com/RCBuild or lexus.com/RCFBuild.




RC F

RCF

INFRARED* EXTERIOR

WHITE NULUXE® INTERIOR	GLAZED CARAMEL NULUXE INTERIOR	BLACK NULUXE INTERIOR	BLACK LEATHER INTERIOR	CIRCUIT RED NULUXE INTERIOR	WHITE AND BLACK LEATHER INTERIOR	LINEAR DARK MOCHA WOOD TRIM	LINEAR ESPRESSO WOOD TRIM	DARK GRAY STREAMLI TRIM
RC F SPORT	RC	RC RC F SPORT	RC F	RC F SPORT	RC F	RC	RC	RC F SPOF

This page is meant to represent color combinations for exterior, interior seat surfaces and trims available on the RC and RC F lines. For specific combination details, which can vary by style, visit lexus.com/RCBuild or lexus.com/RCFBuild.



BLACK NULUXE® INTERIOR	WHITE NULUXE INTERIOR	BLACK AND YELLOW NULUXE INTERIOR	BLACK LEATHER INTERIOR	WHITE AND BLACK LEATHER INTERIOR	DARK GRAY STREAMLINE TRIM	BLACK CARBON FIBER TRIM
RC F SPORT	RC F SPORT	RC F SPORT	RC F	RC F	RC F SPORT	RC F

This page is meant to represent color combinations for exterior, interior seat surfaces and trims available on the RC and RC F lines. For specific combination details, which can vary by style, visit lexus.com/RCBuild or lexus.com/RCFBuild.



OBSIDIAN EXTERIOR

BLACK NULUXE® INTERIOR	WHITE NULUXE INTERIOR	RIOJA RED NULUXE INTERIOR	GLAZED CARAMEL NULUXE INTERIOR	CIRCUIT RED NULUXE INTERIOR	BLACK AND YELLOW NULUXE INTERIOR	LINEAR DARK MOCHA WOOD TRIM
RC RC F SPORT	RC F SPORT	RC	RC	RC F SPORT	RC F SPORT	RC

This page is meant to represent color combinations for exterior, interior seat surfaces and trims available on the RC and RC F lines. For specific combination details, which can vary by style, visit lexus.com/RCBuild or lexus.com/RCFBuild.



LINEAR ESPRESSO WOOD TRIM

DARK GRAY STREAMLINE TRIM


RC

RC F SPORT

CAVIAR EXTERIOR

WHITE NULUXE® INTERIOR	RIOJA RED NULUXE INTERIOR	GLAZED CARAMEL NULUXE INTERIOR	CIRCUIT RED NULUXE INTERIOR	BLACK AND YELLOW NULUXE INTERIOR	BLACK NULUXE INTERIOR	BLACK LEATHER INTERIOR	WHITE AND BLACK LEATHER INTERIOR	CIRCUIT RED AND BLACK LEATHER INTERIOR	LINEAR DARK MOCHA WOOD TRIM	LINEAR ESPRESSO WOOD TRIM	DARK GRAY STREAM- LINE TRIM	SILVER FIBER TRIM	BLACK CARBON FIBER TRIM
RC F SPORT	RC	RC	RC F SPORT	RC F SPORT	RC RC F SPORT RC F	RC F	RC F	RC F	RC	RC	RC F SPORT	RC F	RC F

This page is meant to represent color combinations for exterior, interior seat surfaces and trims available on the RC and RC F lines. For specific combination details, which can vary by style, visit lexus.com/RCBuild or lexus.com/RCFBuild.



ATOMIC SILVER EXTERIOR

BLACK NULUXE® INTERIOR	WHITE NULUXE INTERIOR	RIOJA RED NULUXE INTERIOR	GLAZED CARAMEL NULUXE INTERIOR	CIRCUIT RED NULUXE INTERIOR	BLACK AND YELLOW NULUXE INTERIOR	LINEAR DARK MOCHA WOOD TRIM
RC RC F SPORT	RC F SPORT	RC	RC	RC F SPORT	RC F SPORT	RC

This page is meant to represent color combinations for exterior, interior seat surfaces and trims available on the RC and RC F lines. For specific combination details, which can vary by style, visit lexus.com/RCBuild or lexus.com/RCFBuild.



LINEAR ESPRESSO WOOD TRIM

DARK GRAY STREAMLINE TRIM

RC

RC F SPORT

EMINENT WHITE PEARL* EXTERIOR

GLAZED CARAMEL NULUXE®	RIOJA RED NULUXE	BLACK NULUXE	LINEAR DARK MOCHA WOOD
INTERIOR	INTERIOR	INTERIOR	TRIM
RC	RC	RC	RC

This page is meant to represent color combinations for exterior, interior seat surfaces and trims available on the RC and RC F lines. For specific combination details, which can vary by style, visit lexus.com/RCBuild or lexus.com/RCFBuild.



RC

WHITE NULUXE® INTERIOR	CIRCUIT RED NULUXE INTERIOR	BLACK AND YELLOW NULUXE INTERIOR	BLACK NULUXE INTERIOR	BLACK LEATHER INTERIOR	WHITE AND BLACK LEATHER INTERIOR	CIRCUIT RED AND BLACK LEATHER INTERIOR	DARK GRAY STREAMLINE TRIM
RC F SPORT	RC F SPORT	RC F SPORT	RC F SPORT RC F	RC F	RC F	RC F	RC F SPORT

This page is meant to represent color combinations for exterior, interior seat surfaces and trims available on the RC and RC F lines. For specific combination details, which can vary by style, visit lexus.com/RCBuild or lexus.com/RCFBuild.







ACCESSORIES

A All-weather floor liners⁴³

Carpet trunk mat Door edge film by 3M^{™44}


- B Door edge guards Emergency assistance kit First aid kit
- C Illuminated door sills Key gloves with Lexus logo

Paint protection film by $3M^{{\rm TM45}}$

D Rear bumper appliqué Rear spoiler

F SPORT ACCESSORIES

- Carpet trunk mat
- Carpet floor mats⁴³
- Key gloves with F logo
- E Lowering springs





Learn more at lexus.com/Accessories

LEXUS PERFORMANCE DRIVING SCHOOL

The Lexus Performance Driving School is a full-day program where you'll get to experience vehicles infused with the DNA of the RCF GT3 racecar firsthand. Designed to build driving skills and confidence-on and off the track-it's nothing short of pure exhilaration.





Driver Development

Elevate your driving skills with personalized coaching across a variety of driving activities, from cornering to throttle techniques.



Lexus Performance

Learn how Lexus performance design, features and technologies deliver a feeling of extreme driver engagement and a pure passion for driving.



Iconic Circuits

Take the driver's seat and unleash your driving prowess at some of the most iconic motorsports venues in the United States.

Learn more at LexusPerformanceDrivingSchool.com



Restrictions for participation apply, including but not limited to: minimum age requirements, valid driver's license and proof of insurance.

PERFORMANCE DRIVING SCHOOL



BUILD YOUR RC

BUILD YOUR RCF

FIND A DEALER

VIEW LEXUS OFFERS

WARRANTY Four-year/50,000-mile Lexus Limited Warranty. Six-year/70,000-mile Powertrain Warranty. Six-year/unlimited-mileage Corrosion Perforation Warranty. All warranties with zero deductible. See the RC or RC F Warranty and Services Guide at your Lexus dealer for details.

1. Ratings achieved using the required premium unleaded gasoline with an octane rating of 91 or higher. If premium fuel is not used, performance will decrease. 2. Infrared, Ultra White and Ultrasonic Blue Mica 20 available for an additional limitations and details. 4. Brembo is a registered trademark of Freni Brembo S.p. A. High-friction brakes may require additional maintenance, be louder and have a shorter life than conventional brakes, depending on driving conditions. See the *Warranty and Services Guide* for more information. 5. 0-60 in 3.96 seconds is applicable to the RC F Track Edition only. AMCI Testing Certified. 6. 2023 RC vs. 2022/2023 competitors. Information from manufacturers' websites as of 8/10/2022. 7. Performance figures are for comparison only and were obtained with prototype vehicles by professional drivers. 8. Torsen[®] is a registered trademark of JTEKT Torsen, Inc. 9. 2023 RC F and RC F Track Edition vs. 2022/2023 competitors. Information from manufacturers' websites as of 8/2/2022. 10. Michelin North America, Inc. 11. Alcantara is a registered trademark of Alcantara S.p.A. 12. Requires compatible smartphone. Operability depends on network availability, a cellular connection and GPS signal. Services subject to change at any time without notice. Data charges may apply. To learn more, go to https://www.lexus.com/privacy. Apple Inc. 13. Android Auto requires compatible smartphone. Operability depends on network availability, a cellular connection and GPS signal. Services subject to change at any time without notice. Data charges may apply. To learn more, go to https://lexusconnectedsechnologysupport.com/lexus/home. To learn more, about Lexus' connected services data collection, use, sharing and retention practices, please visit https://www.lexuscom/privacy. signal, before soluble to be hard by before the set and soluble to be a difference of the set and soluble to be and the set and soluble to be and soluble to be hard by before and the set and soluble to be and the set and soluble to be and soluble to be and soluble to be and the set and soluble to be and the set and soluble to be and the set and soluble to be and soluble to be and the set and soluble to be and the set and soluble to be and soluble to be and soluble to be and the set and soluble to be and the set and soluble to be and the set and soluble to be and soluble to be and the set and soluble to be and the set and soluble to be and soluble to be and soluble to be and the set and soluble to be and the set and soluble to be and soluble For Lexus vehicles registered and normally operated in the continental United States, U.S. territories and Canada. 25. Subject to availabele at time of publishing. Use for comparison purposes only. Your mileage will vary for many reasons, including your vehicle's condition and how/where you drive. See www.fueleconomy.gov. 27. Projected EPA-estimated MPG ratings determined by manufacturer. EPA estimated MPG ratings determined by manufacturer. EPA estimated MPG ratings very for many reasons, including your vehicle's condition and how/where you drive. See www.fueleconomy.gov. 27. Projected EPA-estimated MPG ratings determined by manufacturer. EPA estimates not available at time of publishing. Use for comparison purposes only. Your mileage will vary for many reasons, including your vehicle's condition and how/where you drive. See www.fueleconomy.gov. 28. Vehicle Dynamics Integrated Management (VDIM) is an electronic system designed to help the driver steering input can all affect whether VDIM will be effective in preventing a loss of control. See Owner's Manual for additional limitations and details. 29. Be sure to obey traffic regulations and maintain awareness of road and traffic conditions at all times. 30. Safety Connect depends on factors outside of Lexus' control, including an operative telematics device, a cellular connection, GPS signal, and the availability of a compatible wireless network, without which system functionality and availability may be limited or precluded, including access to response center and emergency support. Stolen vehicle police report required to use Stolen Vehicle Locator. Some features may require the Lexus app. Registration required to the Lexus app. Registration required to use Stolen Vehicle Locator. Some features may apply. Service invitations in Owner's Manual and lexus.com/enform for additional and tervice limitations in Owner's Manual and lexus.com/enform for additional and tervice limitations in Owner's Manual and lexus.com/enform for additional and tervice limitations in Owner's Manual and lexus.com/enform for additional and tervice limitations in Owner's Manual and lexus.com/enform for additional and tervice limitations in Owner's Manual and lexus.com/enform for additional and tervice limitations in Owner's Manual and lexus.com/enform for additional and tervice limitations in Owner's Manual and lexus.com/enform for additional and tervice limitations in Owner's Manual and tervice limitations in Owner's M details. To learn about Lexus Enform's connected services data collection, use, sharing and retention practices, please visit https://www.lexus.com/privacyvts/. The Safety Connect trial period is at no extra cost and begins on the original date of purchase or lease of a new vehicle. Paid subscription required after trial to access the service. **31**. Information provided is based on the last time data was collected from the vehicle & is not real-time data. Service Connect trial period is at no extra cost and begins on factors outside of Lexus' control, including an operative telematics device, a cellular connection, GPS signal, & the availability of a compatible wireless network, without which system functionality & availability may be limited or precluded. Service subject to change at any time without which system functionality a variability of a compatible wireless network, without which system functionality & availability may be limited or precluded. Service subject to change at any time without which system functionality & availability may be limited or precluded. Service subject to change at any time without which system functionality a variability may be limited or precluded. and https://drivers.lexus.com/lexus. contiguous US. and Alaska. Do not drive distracted. Go to att.com/lexus for terms and conditions. Data usage and charges apply. Up to 5 devices can be supported using in -vehicle connectivity. Apps and services subject to change at any time without notice. The Enform Wi-Fi trial begins at the time of activation and expires when 4GB of data is used or when the 3-month period ends. Subscription required after trial. Terms and conditions apply. 33. The Bluetooth word mark and services subject to change at any time without notice. The Enform Wi-Fi trial begins at the time of activation and expires when 4GB of data is used or when the 3-month period ends. logos are registered trademarks owned by Bluetooth SIG, Inc. and any use of such marks by Lexus is under license. A compatible Bluetooth-enabled phone must first be paired. Phone performance depends on software, coverage and carrier. **34.** May not be compatible Bluetooth-enabled phones, MP3/WMA players and like models. **35.** High-friction brakes, may require additional maintenance, be louder and have a shorter life than conventional brakes, depending on driving conditions See the Waranty and Services Guide for more information. **36.** Tire life may be substantially less than mileage expectancy, depending on information provided. Services and programming subject to change. Updates may be available in every location. **37.** Be sure to obey traffic regulations and maintain awareness of road and traffic conditions. **31**. Be sure to obey traffic regulations and maintain awareness of road and traffic conditions. **31**. Be sure to obey traffic regulations and maintain awareness of road and traffic conditions. **31**. Be sure to obey traffic regulations and maintain awareness of road and traffic conditions. **33**. Be sure to obey traffic regulations and details. **38**. Operability and accuracy of Dynamic Navigation depends on certain factors outside of Lexus' control in order to operate, including cellular network availability, a cellular connection and GPS signal. Without any one or more of these things, operability may be limited or precluded. Services not available in every city or roadway. Use common sense when relying on information provided. Service is subject to change at any time without notice. Paid subscription required after trial (if applicable). Terms of Use apply. Data charges may apply. See Owner's Manual and https://drivers.lexus.com/lexusdrivers/technology/enform for limitations. To learn about Lexus' connected services data collection, use, sharing and retention practices, visit https://drivers.lexus.com/lexusdrivers/technology/enform for limitations. To learn about Lexus' connected services data collection, use, sharing and retention practices, visit https://drivers.lexus.com/lexusdrivers/technology/enform for limitations. To learn about Lexus' connected services data collection, use, sharing and retention practices, visit https://drivers.lexusdrivers/technology/enform for limitations. To learn about Lexus' connected services data collection, use, sharing and retention practices, visit https://drivers.lexusdrivers/technology/enform for limitations. To learn about Lexus' connected services data collection, use, sharing and retention practices, visit https://drivers.lexusdrivers/technology/enform for limitations. To learn about Lexus' connected services data collection, use, sharing and retention practices, visit https://drivers.lexusdrivers/technology/enform for limitations. To learn about Lexus' connected services data collection, use, sharing and retention practices, visit https://drivers.lexusdrivers/technology/enform for limitations. To learn about Lexus' connected services data collection, use, sharing and retention practices, visit https://drivers.lexusdrivers/technology/enform for limitations. To learn about Lexus' connected services data collection, use, sharing and retention practices, visit https://drivers.lexusdrivers/technology/enform for limitations. To learn about Lexus' connected services data collection, use, sharing and retention practices, visit https://drivers.lexusdrivers/technology/enform for limitations.lexusdrivers/technology/enform for limitations.le period is at no extra cost and begins on original purchase or lease date of new vehicle. Paid subscription required after trial (if applicable). Terms of Use apply. **39**. Destination Assist depends on factors outside of Lexus' control, including an operative telematics device, a cellular connection, GPS signal, and the availability of a compatible wireless network, without which system functionality and availability of a compatible of precluded. Use common sense when relying on this information. Service may vary by vehicle and region. Registration required. Services subject to change at any time without notice. Terms of Use apply. Data charges may apply. See Owner's Manual and lexus.com/for additional limitations and details. To learn about Lexus' connected services subject to change at any time without notice. Terms of Use apply. Data charges may apply. See Owner's Manual and lexus.com/for additional limitations and details. To learn about Lexus' connected services subject to change at any time without notice. Terms of Use apply. Data charges may apply. See Owner's Manual and lexus.com/for additional limitations and details. To learn about Lexus' connected services subject to change at any time without notice. of a new vehicle. Paid subscription required after trial to access the service. 40. Intuitive Parking Assist (IPA) may warn drivers of collisions with certain objects when traveling at low speeds. Drivers should visually confirm clearance during use. See Owner's Manual for limitations. 41. The engine immobilizer is a state-of-the-art anti-theft system initiated when key is inserted into ignition switch or a SmartAccess to bis in/near vehicle. Engine will only start if the code in the transponder chip inside the key/fob matches code in vehicle's immobilizer. The transponder chip is embedded in the key/fob and can be costly to replace. For lost key or fob, see a Lexus dealer or go to www.aloa.org to find a qualified locksmith for high-security key service. **42**, BBS is a registered trademark of BBS of America, Inc. **43**. This floor liner or floor mat was designed specifically for use in your model and model year vehicle and SHOULD NOT be used in any other vehicle. To avoid potential interference with pedal operation, each liner or mat must be secured with its fasteners. Do not install a floor liner or mat on top of an existing floor liner or mat. **44**. Lexus Genuine Accessory Warranty will only apply when the installation is performed by a trained Lexus-approved installer. See Lexus dealer for details. **45**. Genuine Accessory Warranty will only apply when the installation is performed by a trained Lexus-approved installer. See Lexus dealer for details. **45**. Genuine Accessory Warranty will only apply when the installation is performed by a trained Lexus-approved installer. model. Select applications may require an additional charge. Lexus Genuine Accessory Warranty only applies when installation is performed by a trained Lexus-approved installer. See Lexus dealer for details.

Lexus strives to build vehicles to match customer interest, and thus they typically are built with popular options and option packages are available in all regions of the country. See lexus.com for information about options/packages commonly available in your area. If you would prefer a vehicle without any or with different options, contact your dealer to check for current availability or the possibility of placing a special order. Specifications, features, equipment, technical data, performance figures, options, and color and trim are based upon information available at time of publishing, are subject to change without notice, and are for mainland U.S.A. vehicles only. Vehicles shown may be prototypes, shown using visual effects and/or shown with options. Actual models may vary based on multiple factors, including ambient lighting and the format in which they are being viewed (e.g., computer, mobile device, or print). See your Lexus dealer for details. Lexus reminds you to wear seatbelts, secure children in rear seat, obey all traffic laws and drive responsibly. For more information, call 800-USA-LEXUS (872-5398) or visit lexus.com. To learn more about your financing options, contact your Lexus dealer or call Lexus Financial Services at 800-874-7050.

