

Can you see with your ears?

Can your fingertip put you more in touch with the world?

Can hearing less of the road help you enjoy more of it?



To craft the most amazing machines, you don't start with machines at all. You start with people.

## The 2023 Lexus ES

#### ES F SPORT MODELS

The exhilarating ES F SPORT models, including the ES F SPORT Design and ES F SPORT Handling, offer styling and performance upgrades, such as a striking mesh grille and 19-inch wheels. For added performance, the ES F SPORT Handling also offers an Adaptive Variable Suspension system with Sport S+ mode.

#### ES300h

Two lightning-fast electric motors combine with a potent 2.5-liter engine for the most powerful ES Hybrid ever. The most fuel-efficient among all non-plug-in luxury vehicles,<sup>1</sup> it features a 44-MPG combined estimate.<sup>2</sup> Low-light pedestriandetection technology<sup>3</sup> and the advanced Mark Levinson<sup>®</sup> PurePlay Surround Sound are available on all ES models.

ESFSPORT Handling shown in Ultra White<sup>9</sup> (left), ESh shown in Iridium<sup>9</sup> (middle), ES shown in Cloudburst Gray<sup>9</sup> (right)

#### ES 350

Experience a 302-horsepower, 3.5-liter direct injection V6 engine and precision-tuned Direct-Shift eight-speed automatic transmission with paddle shifters. Every ES model features an intuitively positioned touchscreen display and class-leading standard Lexus Safety System+ 2.5<sup>4,5</sup> And, included across the ES line, you'll enjoy the convenience of all-new Lexus Interface<sup>6</sup> and wireless Apple CarPlay<sup>®7</sup> integration. E Pa ca im sa co ev

#### ES 250 AWD

Pave your path with more confidence with all-wheel drive capability-and a 2.5-liter in-line four-cylinder engine for an impressive 28-MPG combined estimate.<sup>8</sup> Featuring the same evocative design and seamless connectivity as its ES 350 counterpart, the ES 250 AWD delivers refined luxury for every season.





Informed by *omotenashi*, the Japanese art of hospitality, the ES welcomes you into a spacious and inviting cabin with class-leading rear legroom.<sup>4</sup> Other interior comforts include an available power rear sunshade and supple semi-aniline leather-trimmed seats, which feature a caliber of leather derived from only a fraction of the world's hides.

C

ES shown with Acorn semi-aniline leather and Open-Pore Black interior trim

7

An available panorama glass roof<sup>10</sup> allows more light into the cabin than conventional moonroofs. Its unique outer-sliding design creates a seamless appearance while providing ample natural light and added rear headroom.

ES shown in Nightfall Mica










ES shown in Iridium<sup>9</sup>



ES shown in Cloudburst Gray<sup>9</sup>


## EXHILARATING PERFORMANCE

Offering three powerful engines, all-wheel drive capability and multiple F SPORT models, this is the most engaging ES ever.



#### PERFORMANCE





Craftsmanship isn't only about creating the finest materials—it's about creating the most visceral experience behind the wheel. After years of research and exhaustive testing, one result is the robust 302-horsepower, 3.5-liter direct injection V6 engine in the ES 350. Further amplifying its performance, an eight-speed automatic transmission delivers intuitive responsiveness and seamless acceleration. Inspiring confidence at every curve, the ES 250 AWD features all-wheel drive capability and a potent 2.5-liter in-line four-cylinder engine. The ES line also includes new aggressive F SPORT models, including the ES F SPORT Design and ES F SPORT Handling. Paddle shifters are also featured on all models, putting the thrill of lightning-fast gear changes at your fingertips.



Explore more roads with more confidence with the all-wheel drive capability and highly responsive, fuel-efficient 2.5-liter in-line four-cylinder engine of the ES 250 AWD. Engineered specifically for the ES, this all-wheel drive system empowers drivers by delivering greater responsiveness and control in a variety of weather conditions. All while sharing the coupe-like styling, highly rigid chassis and low center of gravity of the other ES models.

ESFSPORT Design shown in Iridium<sup>9</sup>

## MORE CONFIDENCE. MORE CONTROL. MORE ROADS.

### With its low, wide stance and all-wheel drive capability, the ES takes your driving experience even further.

### **TWO POWER SOURCES.** ONE EXHILARATING DRIVE.

Available in performanceinspired F SPORT trims, the powerful ES Hybrid is the most fuel-efficient Lexus sedan ever.

Combining next-generation hybrid technology and a highly potent 2.5-liter engine, this is the best of everything the ES has to offer. Its battery is not only remarkably small and lightweight, but also strategically placed as close to the middle of the vehicle as possible for optimized front/rear weight distribution and a lower center of gravity. And with paddle shifters that deliver driving dynamics similar to the ES 250 AWD and ES 350, the ES Hybrid and ES Hybrid F SPORT models bring you closer to the road than ever before. Pairing powerful performance with a 44-MPG combined estimate,<sup>2</sup> it isn't just the most fuel-efficient Lexus sedan ever—it's the most fuel-efficient among all non-plug-in luxury vehicles,<sup>1</sup> period.



ESh shown in Sunlit Green



ES F SPORT Handling shown in Iridiu

## THE ES FSPORT HANDLING

Effortlessly agile, the ES F SPORT Handling offers performance as dynamic as its style.

Inheriting the DNA of Lexus high-performance vehicles, the F SPORT Handling versions of the ES 350 and ES Hybrid feature the same next-generation Adaptive Variable Suspension system found on the LC for reduced body roll and maximum responsiveness. And, complementing its thrilling performance, the ES 350 F SPORT Handling emits an even more throaty engine note



STYLING

A new take on F SPORT. With bold exteriors that catch your eye. And with the new F SPORT Handling, an interior to ignite your passion for driving.


From sliding gauges inspired by the world-renowned LFA supercar to Circuit Red-trimmed sport seats with enhanced bolsters, every aspect of the ES F SPORT Handling's interior is designed to ignite your senses. The sport steering wheel features the same varied grip profile used in the high-performance LC for optimal control. Strikingly styled from the ground up, the new ES F SPORT Handling and ES F SPORT Design models also feature more aggressive front and rear fascias, and exclusive 19-inch wheels with a daring Gloss Black finish.



ESFSPORT Handling shown with Circuit Red NuLuxe® and Hadori Aluminum interior trim

# **PERFORMANCE-INSPIRED**







# EVOCATIVE DESIGN

With a long, wide and athletic stance, as well as a sleek grille design, the ES is captivating from every angle.

ES shown in Matador Red Mica

Built on a highly rigid platform, the ES features a dynamic stance and a sleek, coupe-like silhouette inherited from the flagship LS. Elevating illumination to an art form, the ES demands a double-take with distinctive available ultra-compact Premium Triple-Beam LED headlamps, sleek LED taillamps, and daytime running lights adorned with the signature L shape.





 $\mathsf{ES}\,\mathsf{F}\,\mathsf{SPORT}\,\mathsf{Handling}\,\mathsf{shown}\,\mathsf{in}\,\mathsf{Iridium}^9$ 

## **BOLDLY STYLED.** *METICULOUSLY REFINED.*

With sculpted character lines and striking headlamps, the 2023 ES pairs daring exterior design with innovative engineering for a dynamic yet refined ride. Boasting an incredibly low center of gravity and a forward-leaning stance, the ES doesn't just make you feel more connected to the road, it helps you hear less of it. Building on the sound-dampening capabilities of the flagship LS, the ES features numerous components that minimize engine vibration and significantly reduce road noise, allowing you to focus on what matters most-the drive.







## **CRAFTSMANSHIP** BORN FROM IMAGINATION

Every curve, innovation and feeling is a product of mastery.

From the hand-stitching on the dash to the available *Hadori* Aluminum accents and three-dimensional quilted seat design, this is the epitome of unconventional craftsmanship. In addition to the distinctive Open-Pore wood trims, the ES inherits the precision-crafted steering wheel found in the uncompromising LS. By measuring the distribution of palm pressure on multiple points of the wheel during countless hours of test-driving, its unique shape was created to provide the most natural grip regardless of hand position. And pairing optimal performance with optimal comfort, it offers heating around its entire circumference.


Exclusively available on the ES F SPORT Handling, the *Hadori* Aluminum trim is inspired by a traditional Japanese sword-making technique. Our Lexus *takumi* master craftsmen exhaustively researched the centuries-old process, and then developed a special polishing technique to mimic the design. The result? A one-of-a-kind interior trim with exceptional depth and luster. Complementing this ornamentation, intricate hand-stitching on the dash provides a unique tactile quality and dimension that elevate the interior even further.



## LUXURY, CENTERED AROUND YOU.

Experience where refinement and innovation combine in a drivercentric cockpit with the largest available touchscreen in its class.<sup>4</sup>

With contemporary styling and cutting-edge technology, the ES offers a refreshing point of view on modern luxury. Discover thoughtful amenities like 10-way power-adjustable seats with available heating and ventilation, designed to envelop you and connect you to the road. Unlike conventional ventilated seats, these pull air directly from the climate-control system to more effectively and efficiently cool you. These refined luxuries are complemented by numerous expressions of modern style and technology—from an intuitively positioned available 12.3-inch touchscreen display to available ambient lighting that accentuates the sculpted lines throughout the cabin.




#### DESIGN

ESh shown with Palomino semi-aniline leather and Open-Pore Brown Walnut interior trim

The ultimate expression of the ES, the ES Hybrid builds upon its bold exterior styling with a sleek, concealed exhaust. Providing an incredibly refined ride, the rigid platform and Hybrid-Acoustics offer unprecedented sound-dampening measures, such as high-precision noise-canceling technology, to ensure the quietest drive possible. And a Super Ultra-Low Emission Vehicle certification means it produces fewer smog-forming emissions than conventionally powered vehicles.<sup>11</sup>

-----









## CONNECTIVITY REDEFINED

Featuring Lexus Interface<sup>6</sup> and innovations including wireless Apple CarPlay compatibility and available class-exclusive audio technology,<sup>4</sup> the ES helps keep you more connected than ever before.

#### TECHNOLOGY

Accessed through a convenient touchscreen display, the ES offers numerous breakthroughs, from wireless Android Auto<sup>TM12</sup> compatibility to the Mark Levinson PurePlay sound system. Utilizing advanced soundstage technology, this system features speakers placed higher within the cabin to reduce reflections and create tonal synergy and nuances not found in any other vehicle. The result: audio that's not only heard, but experienced.











## INNOVATION AT YOUR COMMAND

#### LEXUS INTERFACE

The new Lexus Interface<sup>6</sup> connects you like never before. Among the benefits offered by an active Drive Connect<sup>13</sup> trial or subscription, Intelligent Assistant enables you to control most features with just your voice, and gets smarter over time. Cloud Navigation<sup>13</sup> offers more accurate directions. While Profiles<sup>6</sup> allows different drivers to create personalized settings that can go from vehicle to vehicle. Wireless charging<sup>14</sup> and compatibility with Apple CarPlay<sup>7</sup> and Android Auto<sup>12</sup> offer the ultimate in convenience.

With new wireless access to Android Auto, you can seamlessly cast

your device's interface onto the vehicle's new touchscreen display. Play

your music via your favorite apps such as Spotify<sup>®15</sup> and Pandora,<sup>®</sup> send

messages through a range of commonly used apps like WhatsApp,<sup>®16</sup> navigate with Google Maps,<sup>17</sup> and request information-all with your

voice. Just say "Hey Google" to get started. For added convenience,

With new wireless access to Apple CarPlay, you can access the same

familiar interface from your iPhone® through the vehicle's multimedia

display. Simply connect your iPhone to get directions, make calls, send

and receive messages via  $\mathsf{Siri}, ^{\mathsf{\$B}1\mathsf{B}}$  and get access to your favorite apps

Android Auto can also help shorten your commute by automatically

finding alternate routes if it detects heavy traffic.

like Waze,<sup>TM</sup> Spotify and Apple Audiobooks.<sup>TM19</sup>

### HEAD-UP DISPLAY

The available 10.2-inch full-color Head-Up Display can project key information, including speed, current gear and rpm onto the windshield. Display information can also be adjusted to suit the driver.

This available system<sup>20</sup> utilizes four high-resolution cameras mounted on the front, sides and rear of the vehicle to give you a bird's-eye view of the near environment. Moving View and See-Through View options create a composite image of the vehicle's surroundings as on-screen guides assist with parking and tight maneuvering. The advanced Panoramic View Monitor is also linked to the Rear Cross-Traffic Braking system<sup>21</sup> which is designed to help you avoid a potential collision with a static object, or even a pedestrian.

The profile preferences feature<sup>6</sup> enables you to personalize a variety of settings, including preferred temperature, audio and with an active Drive Connect<sup>13</sup> trial or subscription, navigation settings. Profiles<sup>6</sup> can automatically recognize your key fob or compatible smartphone to ensure things are perfectly set up each time you access your Lexus.

#### INTELLIGENT ASSISTANT

WIRELESS APPLE CARPLAY

WIRELESS ANDROID AUTO

With active Drive Connect<sup>13</sup> trial or subscription, the Intelligent Assistant feature is always with you, offering unprecedented convenience. By simply saying "Hey Lexus," you can adjust cabin temperature, add navigation points, change audio selections and more.

#### **DELIVERY AND TECHNOLOGY SPECIALISTS**

To help you get the most out of these and other features in your new Lexus, a Vehicle Delivery Specialist will walk you through nearly every setting and function you desire. And to answer questions that arise after delivery, a Vehicle Technology Specialist can offer expert guidance in person or without you ever leaving the driveway via camera-enabled apps like FaceTime.® Learn more about these complimentary services at lexus.com/specialists.

#### PANORAMIC VIEW MONITOR

#### HANDS-FREE POWER TRUNK

The available power open/close trunk with kick sensor can be operated using a button on the key fob, the trunk lid or next to the steering wheel. For added convenience when your hands are full, the open/close function can be performed by waving your foot under the rear bumper.

#### PROFILES

### PEACE OF MIND, STANDARD

Presenting Lexus Safety System+ 2.5, a class-leading integrated suite<sup>45</sup> of the most advanced standard active safety equipment ever included in a Lexus ES.

#### **PRE-COLLISION SYSTEM** WITH PEDESTRIAN DETECTION

#### LANE TRACING ASSIST

With enhanced radar and camera capabilities, this system<sup>22</sup> features left-turn intersection detection of a pedestrian or vehicle. It can also help detect the vehicle ahead, a preceding bicyclist in daytime, and a preceding pedestrian in daytime and low-light conditions. Should it detect a potential frontal collision, it can help provide steering assist and can automatically brake to help mitigate or avoid a collision.

When All-Speed Dynamic Radar Cruise Control<sup>23</sup> is enabled, this hands-on system<sup>24</sup> monitors visible lane markings and can recognize vehicles ahead. To help the driver keep their vehicle centered in the lane, it can provide steering assistance. Designed for peace of mind, the system can even be used in traffic and on highways with gradual curves.

#### LANE DEPARTURE ALERT WITH STEERING ASSIST

This system<sup>25</sup> utilizes a camera to monitor visible lane markings. If an inadvertent lane departure is detected at speeds above 32 mph, the system is designed to warn you so that you can steer back into the lane, and can even take slight corrective measures to help keep you within your visibly marked lane.

#### **ROAD SIGN ASSIST**

This system<sup>26</sup> uses a built-in camera to help provide road sign information in the instrument panel. In addition to displaying speed limit information, the system can alert you of certain detected signs you otherwise might have missed.

#### ALL-SPEED DYNAMIC RADAR CRUISE CONTROL

This system<sup>23</sup> helps detect an upcoming curve and may lower your speed accordingly. It also helps you maintain a preset speed and following distance from the vehicle ahead. Whether at highway speeds or in stop-and-go traffic, the system is designed to detect if you get closer than the preset distance and can automatically slow your vehicle-even to a complete stop.



#### INTELLIGENT HIGH BEAMS

To help provide greater visibility for you as well as other drivers, Intelligent High Beams<sup>27</sup> offer added illumination to help keep you focused on the road. When the road ahead is clear, the system defaults to high-beam mode, then temporarily switches to low beams when it detects the headlamps or taillamps of vehicles ahead.

In addition to class-leading standard Lexus Safety System+ 2.5,<sup>4,5</sup> the ES features a Blind Spot Monitor<sup>28</sup> to help you safely switch lanes and an Adaptive Front Lighting System<sup>29</sup> to seamlessly illuminate curves as you steer. 11

T

T

T in

Server 10

٦,

76

•4,

....



Hile

abb

....

ES 250

ES 350



HORSEPOWER

2.5 LITER

AWD STANDARD

DIRECT-SHIFT AUTOMATIC TRANSMISSION

25/34/28

25/34/28



HORSEPOWER

ENGINE

3.5 LITER

STANDARD

DIRECT-SHIFT AUTOMATIC TRANSMISSION

ES 300h

215 TOTAL SYSTEM HORSEPOWER

IN-LINE 4 ENGINE + LEXUS HYBRID DRIVE

2.5 LITER

STANDARD

ELECTRONICALLY CONTROLLED CONTINUOUSLY VARIABLE TRANSMISSION

8.6 0-60 MPH (SEC)30

CTY / HWY / CMB ESTIMATED MPG<sup>31</sup>

CTY / HWY / CMB ESTIMATED MPG<sup>3</sup>

(ES 250 F SPORT AWD)

0-60 MPH (SEC)30

22/32/26

CTY / HWY / CMB ESTIMATED MPG<sup>31</sup>

22/31/25

CTY / HWY / CMB ESTIMATED MPG<sup>3</sup> (ES 350 F SPORT)

0-60 MPH (SEC)30

43/44/44

CTY / HWY / CMB ESTIMATED MPG<sup>31</sup>

'44/44

CTY / HWY / CMB ESTIMATED MPG<sup>3</sup> (ES 300h F SPORT)

WHEELS

In addition to two striking wheel options, the ES offers a noise-reduction wheel that forces sound waves through resonator holes, increasing friction and conveying unwanted sound energy into heat energy that's then dissipated into the air. For a stylish ride made that much smoother.





18-in

Twin-V-spoke alloy wheels with Dark Metallic and machined finish STANDARD ES, ESh, Premium Package

Split-10-spoke alloy wheels with two-tone Black and machined finish STANDARD Luxury AVAILABLE Premium Package



#### DIMENSIONS

OVERALL LENGTH 195.9 IN / WHEELBASE 113.0 IN / WIDTH 73.4 IN (MIRRORS FOLDED) / HEIGHT 56.9 IN (ES 350, ES 300h), 57.1 IN (ES 250 AWD)



## 18-in

Split-five-spoke alloy noise-reduction wheels with high-gloss finish STANDARD Ultra Luxury AVAILABLE Premium Package



## 19-in

Split-five-spoke alloy wheels with Gloss Black finish STANDARD F SPORT Design, F SPORT Handling

## **ES FEATURES**



ES

Standard features: SmartAccess<sup>32</sup> with push-button Start/Stop Drive Mode Select Paddle shifters Power moonroof Lexus Interface<sup>6</sup> with 8-in multimedia touchscreen display Lexus 10-speaker Premium Sound System Wireless Apple CarPlay<sup>®7</sup> integration Wireless Android Auto<sup>TM12</sup> compatibility SiriusXM<sup>33</sup> 3-month Platinum Plan trial subscription included Bluetooth<sup>®34</sup> and USB<sup>35</sup> smartphone connectivity Subscription-free Traffic and Weather updates via HD Radio<sup>TM36</sup> Lexus app (Remote Connect<sup>37</sup> engine start, service scheduling, Vehicle Health Reports/Alerts<sup>38</sup> and more) Safety Connect<sup>39</sup> Service Connect<sup>38</sup> Remote Connect<sup>37</sup> Wi-Fi

Connect<sup>40</sup>—with AT&T Wi-Fi hotspot trials and Integrated Streaming (Apple Music<sup>®41</sup> and Amazon Music<sup>42</sup>) compatibility. Paid subscription required after trial. 4G network dependent. See lexus.com/interface for details.

Drive Connect<sup>13</sup> capability with Cloud Navigation, Intelligent Assistant (Hey Lexus), and Destination Assist<sup>43</sup> available by subscription. 4G network dependent. See lexus.com/interface for details.

Color LCD multi-information display

Dual-zone climate control with interior air filters, smog sensor and automatic recirculation mode

Perforated NuLuxe<sup>®44</sup> interior trim

10-way power-adjustable front seats

Bi-LED headlamps

LED taillamps and daytime running lights

17-in twin-V-spoke alloy wheels with Dark Metallic and machined finish

Backup camera with dynamic gridlines<sup>45</sup>

Blind Spot Monitor<sup>28</sup> with Rear Cross-Traffic Alert<sup>46</sup>

Vehicle Stability Control<sup>47</sup>

10 standard airbags<sup>48</sup>

Lexus Safety System+ 2.5<sup>5</sup>

Complimentary maintenance services.<sup>49</sup> (Please refer to the *Warranty and Services Guide* for details.)



#### LUXURY

Includes ES features with Premium Package, and adds or replaces: 18-in split-10-spoke alloy wheels with two-tone Black and machined finish Performance dampers Quilted and perforated semi-aniline leather interior trim Heated wood- and leather-trimmed steering wheel Windshield wiper de-icer Wood trim with ambient lighting Driver's-seat power cushion extender 14-way power-adjustable driver's seat Power rear sunshade Intuitive Parking Assist with Auto Braking<sup>50</sup> and Rear Cross-Traffic Alert<sup>46</sup>

#### **Options:**

18-in split-five-spoke alloy noise-reduction wheels

Mark Levinson<sup>®51</sup> 17-speaker, 1,800-watt PurePlay Surround Sound

Lexus Interface<sup>6</sup> with 12.3-in touchscreen display; Drive Connect<sup>13</sup> with Cloud Navigation, Intelligent Assistant (Hey Lexus), and Destination Assist trial.<sup>43</sup> Paid subscription required after trial. 4G network dependent. See lexus.com/interface for details.

Head-Up Display

Premium Triple-Beam LED headlamps

Intuitive Parking Assist with Auto Braking,  $^{50}$  Rear Pedestrian Detection  $^{52}$  and Panoramic View Monitor  $^{20}$ 

Power open/close trunk with kick sensor

Panorama glass roof<sup>10</sup> (ES 350 models only) Rear spoiler



#### **ULTRA LUXURY**

Includes ES Luxury features, and adds or replaces:

18-in split-five-spoke alloy noise-reduction wheels

Intuitive Parking Assist with Auto Braking,  $^{50}$  Rear Pedestrian Detection  $^{52}$  and Panoramic View Monitor  $^{20}$ 

Lexus Interface<sup>6</sup> with 12.3-in touchscreen display; Safety Connect<sup>39</sup>; Service Connect<sup>38</sup>; Remote Connect<sup>37</sup>; Drive Connect<sup>13</sup> with Cloud Navigation, Intelligent Assistant (Hey Lexus), and Destination Assist; Wi-Fi Connect<sup>40</sup>—with AT&T Wi-Fi hotspot trials and Integrated Streaming (Apple Music<sup>®41</sup> and Amazon Music<sup>42</sup>) compatibility. Paid subscription required after trial. 4G network dependent. See lexus.com/interface for details.

Power rear sunshade with manual rear-door sunshades

Power open/close trunk with kick sensor Head-Up Display

#### **Options:**

Mark Levinson 17-speaker, 1,800-watt PurePlay Surround Sound Premium Triple-Beam LED headlamps Panorama glass roof<sup>10</sup> (ES 350 models only) Rear spoiler



## **ES F SPORT FEATURES**



#### **FSPORT DESIGN**

Includes ES features with Premium Package, and adds or replaces: F SPORT 19-in split-five-spoke alloy wheels with Gloss Black finish F SPORT exterior styling, including unique front bumper, grille surround and rear spoiler

#### **Options:**

Mark Levinson 17-speaker, 1,800-watt PurePlay Surround Sound Lexus Interface<sup>6</sup> with 12.3-in touchscreen display; Drive Connect<sup>13</sup> with Cloud Navigation, Intelligent Assistant (Hey Lexus), and Destination Assist trial.<sup>43</sup> Paid subscription required after trial. 4G network dependent. See lexus.com/interface for details.

Wood trim with ambient lighting Head-Up Display Premium Triple-Beam LED headlamps Power rear sunshade Power open/close trunk with kick sensor Panorama glass roof<sup>10</sup> (ES 350 models only)





#### FSPORT HANDLING (ES 350, ES 300h)

Includes ES F SPORT Design features, and adds or replaces: Front-wheel drive

Active Noise Control

F SPORT interior details, including *Hadori* Aluminum trim, aluminum pedals and black headliner

A F SPORT heated leather steering wheel
F SPORT bolstered heated and ventilated front seats
F SPORT-tuned Adaptive Variable Suspension
Leather-trimmed shift knob and steering wheel with F SPORT logo
Performance-inspired instrumentation with sliding bezel
Drive Mode Select with Sport S/S+ and Custom modes
Performance dampers

#### **Options:**

\_\_\_\_

Intuitive Parking Assist with Auto Braking,  $^{50}\, Rear$  Pedestrian Detection  $^{52}\, and$  Panoramic View Monitor  $^{20}\,$ 

Mark Levinson 17-speaker, 1,800-watt PurePlay Surround Sound

Lexus Interface<sup>6</sup> with 12.3-in touchscreen display; Drive Connect<sup>13</sup> with Cloud Navigation, Intelligent Assistant (Hey Lexus), and Destination Assist trial.<sup>43</sup> Paid subscription required after trial. 4G network dependent. See lexus.com/interface for details.

Head-Up Display

Premium Triple-Beam LED headlamps

B Power rear sunshade
Power open/close trunk with kick sensor

## PACKAGES







## INDIVIDUAL OPTIONS

Wood trim with ambient lighting (ES with Premium Package, FSPORT Design)

18-in split-10-spoke alloy wheels with two-tone Black and machined finish (ES with Premium Package)

SmartAccess<sup>32</sup> card key (available on all models)

## COLOR, MATERIAL & FINISH

INTERIOR & TRIM

MACADAMIA NULUXE OR SEMI-ANILINE LEATHER PALOMINO NULUXE OR SEMI-ANILINE LEATHER ACORN NULUXE OR SEMI-ANILINE LEATHER CIRCUIT RED NULUXE BLACK NULUXE OR SEMI-ANILINE LEATHER BLACK NULUXE OR SEMI-ANILINE LEATHER OPEN-PORE BLACK OPEN-PORE BLACK STRIATED BLACK FILM
--

MACADAMIA NULUXE <sup>®44</sup>	• •
MACADAMIA SEMI-ANILINE LEATHER	• •
PALOMINO NULUXE	• = • =
PALOMINO SEMI-ANILINE LEATHER	• •
ACORN NULUXE	•
ACORN SEMI-ANILINE LEATHER	•
CIRCUIT RED NULUXE	▲
BLACK NULUXE	• = • = •
BLACK SEMI-ANILINE LEATHER	• •
WHITE NULUXE	<b>▲</b>

EXTERIOR



	• •	•	• •	• •	• •	• •	•	• •	• •	
	•	•	•	•	•	•	• •	• •	• •	
•	• •	• = •	• •	• = •	• •	• •	• • •	• • •	• • •	•
	•	•	•	•	•	•	• •	• •	• •	
	• •	• •	•	•	• •	• •	• •	• •	• •	
	•	•	•	•	•	•	• •	• •	• •	
	•		•		•	•			• • •	
<b>*</b>	• •	• = • •	•	• = • •	•	• •	• = • •	• = • •	• • •	<b>*</b>
	•	•	•	•	•	•	• •	• •	• 🔳	
		<b>A</b>		<b>A</b>			<b>A</b>	<b>A</b>	<b>A</b>	

49

## ACCESSORIES

The Lexus accessory line is as elegant and well-crafted as your exquisitely designed Lexus vehicle And ours are the only Lexus accessories that are warranted for up to 48 months/50,000 miles<sup>54</sup> and honored at every Lexus dealership in the nation. For more, please visit lexus.com/accessories.















- Α All-weather floor liners<sup>55</sup>
  - All-weather trunk tray Alloy wheel locks
- Body side moldings В Cargo net
- Carpet floor mats<sup>55</sup>
- C Carpet trunk mat
- Door edge film by 3M<sup>TM56</sup>
- D Door edge guards Emergency assistance kit First aid kit
- Glass breakage sensor
- Illuminated door sills
- Illuminated trunk sill Key gloves with Lexus logo
- Lexus Universal Tablet Holder<sup>57</sup>
- Paint protection film by 3M<sup>TM58</sup> G Rear bumper appliqué

**FSPORT ACCESSORIES** Carpet floor mats<sup>55</sup> Key gloves with F SPORT logo Rear bumper appliqué

Previous model year shown

## DISCLOSURES

WARRANTY Four-year/50,000-mile Lexus Limited Warranty. Six-year/70,000-mile Powertrain Warranty. Six-year/unlimited-mileage Corrosion Perforation Warranty. Eight-year/100,000-mile Hybrid System Warranty. Ten year/150,000-mile Hybrid Battery Warranty. All warranties with zero deductible. See the ES Warranty and Services Guide at your Lexus dealer for details

1. 2023 Lexus ES 300h vs. 2022/2023 competitors. Excludes plug-in luxury hybrid vehicles. Based on manufacturer-projected MPG ratings for 2023 Lexus ES 300h and information from fueleconomy.gov as of 7/21/2022. 2. Projected EPA-estimated MPG rating 43city/44hwy/44comb for 2023 Lexus ES 300h as determined by manufacturer. EPA estimates not available at time of publishing. Use for comparison purposes only. Your mileage will vary for many reasons including your vehicle's condition and how/where you drive. See www.fueleconomy.gov. **3.** The Pedestrian Detection System is designed to detect a pedestrian or bicyclist ahead of the vehicle, determine if impact is imminent and help reduce impact speed. It is not a substitute for safe and attentive driving. System effectiveness depends on many factors, such as speed, size and position of pedetrian or bicyclist, and weather, light and road conditions. See Owner's Manual for additional limitations and details. 4. 2023 ES vs. 2022/2023 competitors. Information from manufacturers' websites as of 6/1/2022. 5. Lexus Safety System+2.5 effectiveness is dependent on many factors including road, weather and vehicle conditions. Drivers are responsible for their own safe driving. Always pay attention to your surroundings and drive safely. See Owner's Manual for solutional limitations and details. **6.** Lexus Interface services depend on factors outside of Lexus' control including an operative telematics device, a cellular connection, GPS signal and the availability of a compatible wireless network, without which system functionality and availability may be limited or precluded, including access to response center and emergency support. Service may vary by vehicle and region. Apps and services subject to change at any time without notice. Requires app download/registration and subscription after trial (if applicable). Terms of Use apply, Data usage and charges may apply. See usage precautions and service limitations in Owner's Manual and lexus.com for additional limitations and details. To learn about Lexus connected services data collection, use, sharing and retention practices, please visit charges may apply. See usage precautions and service limitations in Owners (Planual and lexus, combined and the sus, combined and the sus of an envision of Wi-Fi for which the trial begins at the time of activation. Paid subscription required after trial in order to continue accessing the respective services. Terms of Use apply. **7**, Apps and services are subject to change at any time without notice. Data charges may apply, Apple CarPlay <sup>and</sup> (Phone <sup>and</sup>) and (Pho additional charge. Worrand mag bass rooms only available on ES 300 models except ES 300 model details. To learn about Lexus Connectices services oat a collection, use, sharing and retention practices, please visit mitps// www.lexus.com/prvacyvis/. Interview Connect trainagering to a train be and a collection, use, sharing and retention practices, please visit mitps// www.lexus.com/prvacyvis/. Interview Connect trainagering to a train be and a collection, use, sharing and retention practices, please visit mitps// www.lexus.com/prvacyvis/. Interview Connect trainagering to a trainagering the avent of and services subject to change at any time without notice. I olearn more, go to lexus. com/en/or more about Lexus, whey survey and obey and obey and obey and obey at any time without notice. I olearn more, go to lexus. com/en/or about Lexus and envices at a collection of the advertises at a collection of the advertises and envices at a collection of the advertises at a collection of th Holding. Always drive safely and obey traffic laws. Apps, prices and services vary by phone carrier and are subject to change at any time without notice. Subject to smartphone connectivity and capability. Data charges may apply. 20. The Panoramic View Monitor does not provide a comprehensive view of the area surrounding the vehicle. You should also look around outside your vehicle and use your mirrors to confirm surrounding clearance. Environmental conditions may limit effectiveness and view may become obscured. See Owner's Manual for additional limitations and details. 21. Do not rely exclusively on the Rear Cross-Traffic Braking system. Always look over your shoulder and use your mirrors to confirm surrounding clearance. Environmental conditions may limit effectiveness and view may become obscured. See Owner's Manual for additional limitations and details. 21. Do not rely exclusively on the Rear Cross-Traffic Braking system. Always look over your shoulder and use your mirrors to confirm rear clearance. The system canonic revent all environmental conditions and price the system canonic with the system canonic system. clearance. The system cannot prevent all collisions, and performance is dependent on road weather, and vehicle conditions. See *Owner's Manual* for additional limitations and details. **22**. The Pre-Collision System (PCS) with Pedestrian Detection (PD) is designed to determine if impact is imminent and help reduce impact speed and damage in certain frontal collisions involving a vehicle, a pedestrian or a bicyclist. PCS w/PD is not a substitute for safe and attentive driving. System effectiveness depends on many factors, such as speed, size and position of pedestrian or bicyclist, and weather, light and road conditions. See Owner's Manual for additional limitations and details. 23. Dynamic Radar Cruise Control is designed to assist the driver and is not a substitute for safe and attentive driving practices. System effectiveness is dependent on many factors, including road, weather and traffic conditions. See Owner's Manual for additional limitations and details. 24. Lane Tracing Assist (LTA) lane centering function is designed to read visible lane markers and detect other vehicles under certain conditions. It is only operational when DRCC is engaged. See Owner's Manual for additional limitations and details. 25. Lane Departure Alert with Steering Assist is designed to read visible lane markers under certain conditions. It provides a visual and audible alert and slight steering force when lane departure is detected. It is not a collision-avoidance system or a Departure Net Wini Steering Assists designed to read visible iane markers under certain conductions. It provides a visual and audice alert and signt steering force when lane departure is detected. It is not read visible consistence system for a visual and audice alert and signt steering force when lane departure is detected. It is not read visible consistence system for a visual and audice alert and signt steering force when lane departure is detected. It is not read visual consistence visual and audice alert and signt steering force when lane departure is detected. It is not read visual consistence visual and audice alert and signt steering force when lane departure is detected. It is not read visual consistence visual visual and audice alert and signt steering force when lane departure is detected. It is not read visual consistence visual visual and audice alert and signt steering force when lane departure is detected. It is not read visual consistence visual visual visual and audice alert and signt steering force when lane departure is detected. It is not read visual constraints and visit (RSA). RSA is a driver support system that utilizes the vehicles forward-lacing camera and Navigation System (when date is available) to recognize certain road signt stand provide information to the driver via the multi-information display and/or Head upport system that utilizes the vehicle and sign conditions. Use common sense when using RSA and do not drive distracted. See Owner's Manual for additional limitations and details. **26**. Do not rely a speeds above 21 mph. Factors such as a dirty windshield, weather, lighting and terrain limit effectiveness, requiring the driver to manually operate the high beams. See Owner's Manual for additional limitations and details. **26**. Do not rely exclusively on the Blind Spot Monitor. Always look over your shoulder and use your turn signal. There are limitations to the function, detection and range of the monitor. See Owner's Manual for additional limitations and details. 29. The Adaptive Front Lighting System helps improve night vision. Situations such as a dirty windshield, rapidly changing light conditions or hilly terrain will limit effectiveness, requiring the driver to manually turn off the system. See Owner's Manual for additional To the tupin in grant when the strength when the strength and the strength system that is initiated when you insert your key into the ignition switch or bring a Smart Access fob into the vehicle. The engine will only start if the code in the transponder chip inside the key/fob matches the code in the vehicle's immobilizer. The engine will only start if the code in the transponder chip inside the key/fob matches the code in the vehicle's immobilizer. The engine will only start if the code in the transponder chip inside the key/fob matches the code in the vehicle's immobilizer. The associated in the vehicle's the vehicle's the vehicle's the engine will only start if the code in the transponder chip inside the key/fob matches the code in the vehicle's immobilizer. The associated in the vehicle's t Services subject to change at any time without notice. See usage precautions and service limitations in *Owner's* Manual and lexus com. To learn about Lexus' connected services data collection, use, sharing and retention practices, please with https://www.lexus.com/privacyts/. The Remote Connect trial period (if applicable) is at no extra cost and begins on the original date of purchase or lease of a new vehicle. Subscription required after trial to access the service. Terms of Use apply. **38**. Information provided is based on the last time data was collected from the vehicle and is not real-time data. Service Connect depends on factors outside of Lexus' control, including an operative telematice device, a cellular connection, GPS signal, and the availability of a compatible wireless network, without which system functionality and availability may be limited or precluded. Service may vary by vehicle and region. Requires app download/registration and subscription after trial. Service usage to recluice limitations in *Owner's* Manual and lexus. com for additional details. To learn about Lexus' connect trial period is at no extra cost and begins on the original date of purchase or lease of a new vehicle. Subscription after trial period is at no ternewable as a stand-alone service, and requires a subscription to any of Safety Connect, Remote Connect trial period is at no extra cost and begins on the original date of purchase or lease of a new vehicle. Service Connect is on trial expiration. **39**. Safety Connect depends on factors outside of Lexus control, including an operative telematics device, a cellular connection, GPS signal, and the availability of a compatible wireless network, without which system functionality and availability of a compatible wireless network, without which system functionality and availability of a compatible wireless network, without which system functionality and availability of a compatible wireless and ward and lexus control and and lexus cometed services as a stand alone service, and support. Stolen venice poince report required to use stolen Venice Locator. Automatic Constant activates only in limited acricumstances. Requires approximited are spiration and support and a stolen venice poince report required to use stolen venice to any attract and the stolen of the of a compatible wireless network, without which system functionality and availability may be limited or precluded. Wir-I Connect coverage and service not available everywhere. Valid in the contiguous U.S. and Alaska. Do not drive distracted. Go to att.com/lexus for terms and conditions. Data usage and charges apply. Up to 5 devices can be supported using in -vehicle connectivity. Apps and services subject to change at any time without notice. The Wi-Fi Connect trial begins at the time of enrollment and expires the earlier of 3GB of data use or the 1-month trial period ends. Subscription required after trial. Integrated Streaming requires separate subscriptions to third-party provider services not be used to the use of the 1-month trial period ends. Subscription can all related marks are trademarks of Angele (n.c., registered in the U.S. and other countries. **42**. A mazon Music and all related marks are trademarks of Angele (n.c., registered in the U.S. and other countries. **42** A mazon Music and all related marks are trademarks of Angele (n.c., registered in the U.S. and other countries. **42** A mazon Music are trademarks of Angele (n.c., registered in the U.S. and other countries. **42** A mazon Music are trademarks of Angele (n.c., registered in the U.S. and other countries. **42** A mazon Music are trademarks of Angele (n.g., registered) and expire (n.g., registered) and expire (n.g., registered) are asset of the availability of a compatible wireless network, without which system functionality and availability may be limited or precluded. Use common additional limitations and details. To learn about Lexus connection, consection required. Services subject to change at any time without notice. Terms of Use apply. Data charges may apply. See Owners and networks are trademarks of Angele (n.g., registration assist reactions and networks) and retained (n.g., place common additional limitations and details). To learn about Lexus connections is an at any time without notice. Terms of Use apply. Data charges may apply tra the original date of purchase or lease of a new vehicle. Pids ubscription required after trial, baccess the service. **44**. NuLuxe is a registered trademark of Toyota Motor Sales, U.S.A., Inc. **45**. The backup camera does not provide a complemensive view of the rear area of the vehicle and you should also look around the vehicle, using mirrors to confirm rearward clearance. Environmental conditions may limit effectiveness and view may become obscured. See Owner's Manual for additional limitations and details. 46. Do not rely exclusively on the Rear Cross-Traffic Alert system. Always look over your shoulder and use your mirrors to confirm rear clearance. There are limitations to the function, detection and range of the system See Owner's Manual for additional limitations and details. 47. Vehicle Stability Control is an electronic system designed to help the driver maintain vehicle control under adverse conditions. It is not a substitute for sale and attentive driving practices. Factors including speed, road conditional limitations and details. 48. A kindag systems are Supplemental Restraint Systems and are designed to inflate only under certain conditions and in types of severe collisions. To decrease the risk of injury from an inflating airbag, always wear seatbells and situ uright in the middle of the seat as the ack as the sale of the sale and the sale of the sale and the sale as the sale of the sale and the sale as the ack as the sale of the sale as the possible. Do not put objects in front of an airbag or around the seatback. Do not use are rearrand-facing child seat in any front passenger seat. See Owner's Manual for additional limitations and details. 49. Lexus provides complimentary maintenance for your first two scheduled visits at the earlier of 6 months/5,000 miles and 12 months/10,000 miles. To schedule these services, contact your Lexus dealership. Please refer to your vehicle's Warranty and Services Guide for service details. These services apply to Lexus vehicles registered and normally operated in the continental United States, U.S. territories and Can'ada. 50. Intuitive Parking Assist with Auto Brake is designed to assist drivers in avoiding potential collisions at speeds of 9 mph or less. Certain vehicle and environmental factors, including an object's speed, shape, and size may affect the system's effectiveness. Always look around outside the vehicle and use mirrors to confirm clearance. See Owner's Manual for additional limitations and details. 51. Mark Levinson is a registered trademark of Harman International Industries, Inc. 52. The Rear Pedestrian Detection System is designed to detect a pedestrian behind the vehicle, determine if impact is imminent and help reduce impact speed. It is not a substitute for safe and attentive driving. System effectiveness depends on many factors, such as speed, size and position of a pedestrian, and weather, light and road conditions. See Owner's Manual for additional limitations and details. 53. Be sure to obey traffic regulations and maintain awareness of road and traffic conditions at all times. Functionality, availability and accuracy of information provided by the system depend on many factors, and service may not be available in every location. Use common sense when relying on information provided. Services and programming subject to change. Updates may be available from your dealer at an additional cost. See Owner's Manual for additional limitations and details. **54.** For accessories purchased at the time of the new-vehicle purchase, the Lexus Accessory Warranty coverage is in effect for 48 months/50,000 miles from the vehicle's in-service date. Which is the same coverage is the new vehicle Basic Warranty. For accessories purchased after the new vehicle purchase, the Evast accessories purchased are the date the accessory was installed on the vehicle, or the remainder of any applicable new vehicle warranty, which were provides greater coverage. Accessories purchased over the counter are covered for 12 months for the parts and labor, regardless of mileage, from the date the accessory was installed on the vehicle, or the remainder of any applicable new-vehicle warranty, which were provides greater coverage. Accessories purchased over the counter are covered for 12 months for the date the accessory users users of the date the accessory coverage and conditions. Warranty on documentation that accompanies accessory purchased over a designed specifically for use in your model and model year vehicle and SHOULD NOT be used in any other vehicle. To avoid potential interference with pedal operation, each liner or mat must be secured with its fasteners. Do not install a floor liner or mat on top of an existing floor line or mat. 56. Lexus Genuine Accessory Warranty will only apply when the installation is performed by a trained Lexus-approved installer. See Lexus dealer for details. 57. Lexus Universal Tablet Holder is intended for passengers only. Drivers should always be sure to obey traffic regulations and maintain awareness of the road and traffic conditions at all times. Use of aftermarket accessories may pose an increased risk of injury to occupants in the vehicle in the event of an accident. Tablet, phone, music and video player sold separately. 58. Genuine Lexus Paint Protection Film by 30.<sup>11</sup> designed for specific sections of the vehicle most prone to chipping and may vary depending on vehicle model. t applications may require an additional charge. Lexus Genuine Accessory Warranty only applies when installation is performed by a trained Lexus-approved installer. See Lexus dealer for details

Lexus strives to build vehicles to match customer interest, and thus they typically are built with popular options and option packages. Not all options/packages are available separately, and some may not be available in all regions of the country Lexus strives to build vehicles to match customer interest, and thus they typically are built with popular options and option packages. Not all options/packages are available separately, and some may not be available in all regions of the country. See lexus com for information about options/packages commonly available in your area. If you would prefer a vehicle without any or with different options, contact your dealer to check for current available in sour area. If you would prefer a vehicle without any or with different options, contact your dealer to check for current available in sour area. Specifications, features, equipment, technical data, performance figures, options, and color and trim are based upon information available at time of publishing, are subject to change without notice, and are for mainland U.S.A. vehicles only. Vehicles shown may be prototypes, shown using visual effects and/or shown with options. Actual models may vary. Colors depicted may vary based on multiple factors, including ambient lighting and the format in which they are being viewed (e.g., computer, mobile device, or print). See your Lexus dealer for details, Lexus reminda you to wear seablesthes, secure children in rears each, obey all traffic laws and drive responsibly. For more information, call 800-USA-LEXUS (872-5398) or visit lexus.com. To learn more about your financing options, contact your Lexus dealer or cells exus Financial Services at 800-874-7050.

## WHAT AMAZING IDEAS WILL YOU INSPIRE NEXT?



lexus.com P3-7350v2 (1/23) 00217ESBRO23 Printed in U.S.A. (73.8M) ©2022-2023 Lexus, a Division of Toyota Motor Sales, U.S.A., Inc.